## **SPECIALIST RANGE**

Setting new standards in kitchen style and performance



MAKE IT WONDERFUL



## SIMPLE STEPS TO YOUR PERFECT KITCHEN

From ultra-modern to traditional shaker style, we think that completing your perfect kitchen should be as easy as possible, so this brochure is designed to offer you all the information and inspiration you need to make a selection that complements the way you use your kitchen.

#### Your handy checklist to choosing your perfect Franke products:

#### Choosing a sink

- Measure the cabinet width of your kitchen
- Choose the material of sink
- Choose bowl configuration of sink. If choosing an inset sink, check on the sink profile options. If choosing an undermount sink, decide how you want the worksurface cutting to suit

#### Adding accessories and extras

- Choose from a range of complementary accessories
- Check which plumbing kit you need to buy to connect the sink to your waste system

#### Choosing a tap

- Choose from the full range of taps, including instant boiling water and filtered taps
- Check with your retailer/installer that your water pressure requirements will work with your chosen tap

#### Choosing a hood

- Choose from the full range of hoods, which covers a wide variety of installation options.
- Ensure your chosen hood has a power rating that is suited to the size of your kitchen (see page 77).

#### Solutions for your ideal kitchen

- Explore our range of waste disposers
- Discover how a waste sorter could make your life easier

#### Simple pricing

All the prices in this brochure are inclusive of VAT, so the price you see is exactly the price you'll pay.

### Sinks

The cabinet width 4 measurement denotes the measurement which the sink bowl(s)

need to fit into.

#### SINK STYLE OPTIONS

Inset: The frame of an inset sink 1 sits on top of the worksurface. Compatible with any worksurface, including laminate worktops.

Undermount: An undermount sink is installed underneath the worktop, only compatible with solid surface worktops such as granite or solid wood.

Belfast: Belfast sinks are

Taps

FEATURES

installed either 'dropped-on' to a purpose built cabinet or by using installation brackets.

Suitable for Low Pressure

Systems: Indicates this tap

LED Lighting: Spout houses LED

lights to provide ambient lighting.

will work with a low pressure system,

water at 0.3 bar pressure.



built-in water-protection seal.



Slim-Top: Edge sits flat on the surface of the worktop.

	LHD or RHD: This indicates
	whathar the drainer on the

whether the drainer on the sink is found to the left or to the right of the main bowl.

REV: These reversible designs have a tap hole at the front and back, giving vou the freedom to position the sink to provide either a left or right handed drainer.

	٦.
	L
	L

without a drainer but with more than one bowl, this indicates which side the small bowl is positioned.

LHSB & RHSB: For sinks

Pull-Out Spray: Features a pull-out spray, useful for directional rinsing.



mounted into the worktop providing

Side Spray: Side spray mounted into worktop providing cold water.

Pull-Out Nozzle: Features a pull-out nozzle, useful for directional rinsing.

Directional Nozzle: The end of the tap can be manipulated in

## Hoods



Charcoal Filters: Choose the correct filter for your hood, if it is to be used in recirculatory mode



Types of the motor: Denotes the motor type within the hood.

	_
1	
	-
	_

where no external flue is available.

Filtering Function: Can be installed

Filter Saturation Indicator: F Indicator light shows when the filter requires maintenance.

- A \	- N		- (W
$\sim$	9/	197	

Sound Insulation: Indicates the noise level produced by the hood.

**Extraction Speed Settings:** 8 Extraction operations Some 3 models also have an intensive setting for short bursts of extraction when required.

Perimetric Extraction: Offers superior efficiency where air flows around the perimeter of the hood panels.

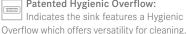
Continuous 24 Hour Ventilation: 24 Provides a constant flow of clean air through the kitchen.



Anti-condensation Technology: Heated glass to prevent condensation.

Easy-Fit System: Installation is simple with this innovative mounting system.

	Waste Disposal Unit Compatibility: Choice of four units.
S	Choice of four units.
	Patantad Hygiania Ovarflowy



Plumbing Set Connector included:

Some Fragranite 11/2 bowl sinks contain a plumbing set connector linking the 2 bowls.

Siphon	1: Compatibl bowl sink.	e with
a single	bowl sink.	

Siphon 2: Compatible with Ŋ 1½ bowl and 2 bowl sinks

Siphon 3: Compatible with 3 bowl sinks.

50 Years: Every Franke sink is backed 50 by a 50-year guarantee for your peace of mind.

#### WATER OPTIONS

Perlator: Mixes air into the water to give a champagne like flow.



Instant Boiling Water: Dispenses 100°C boiling water.



5/5 Years: 5 Years on valve 5/5 Years: 0 rears contings mechanisms and 5 years coatings and finishes.

5/1 Years: 5 years on valve mechanisms and 1 year coatings and finishes.



Comfort Light: Provides subtle ambient light in the kitchen.

Remote Control: Denotes a model where a remote control operating unit is optional.

Automatic Cut Off Timer: A useful feature is you want to leave the hood running a short while after leaving the kitchen.

	Greenline Technology: up to 85% energy saving versus a standard motor.
	energy saving versus a standard motor.

#### GUARANTEE

24 Months: A 24 month guarantee covering parts and labour on all Franke hoods offers complete peace of mind.

### Waste Disposal Unit Guarantees

Waste Disposal Unit 8 Years Warranty.

10	1

Naste Disposal Unit 0 Years Warranty.



Waste Disposal Unit Lifetime Warranty.





## delivering at least 4 litres per minute of hot mixed water





## MAKE IT WONDERFUL WITH THE FRANKE SPECIALIST RANGE

It's easy to be ordinary; to have an ordinary home, filled with things you neither love nor hate. But you should never settle for ordinary and that's why we want to make everything we make wonderful. Wonderful turns a house into a home and turns work into play. Every Franke product aims to be wonderful in every way; from the first glimpse of carefully considered design, to manufacturing standards that ensures you can feel the quality and craftsmanship of every piece.

This brochure captures the spirit of wonderful in order to captivate and inspire you. A comprehensive range of sinks, taps, decorative hoods and accessories can help turn an everyday kitchen extraordinary and turn a daily chore into a guilty pleasure.

Let everyone else be ordinary. Let's make it wonderful.

#### Be inspired

We are constantly thinking of new ways to make our range even better, adding new products, new ideas and new innovations. Keep up to date with it all on our Facebook and Twitter pages.

www.franke.co.uk

facebook.com/FrankeUK

twitter.com/FrankeUK

pinterest.com/FrankeUK

Make it Wonderful

#### CONTENTS

Guide to your Franke brochure	4
Specialist Range sinks	22
Specialist Range taps	60
Kitchen Solutions	77
Specialist Range hoods	82
Specifications	96





## OVER ONE HUNDRED YEARS OF PASSION

Making something wonderful rarely happens overnight, and Franke has been pushing the boundaries for over 100 years. Founded in 1911, Franke was built on a foundation of precision engineering, combined with traditional craftsmanship. Over 100 years later, those principles endure, while a focus on the changing needs and lifestyles of our customers has helped us become the world's largest manufacturer of kitchen sinks.

#### Swiss precision engineering

The Franke story began as a small sheet-metal business in Rorschach, Switzerland, established by Hermann Franke in 1911. Since then, we've established efficient and economic manufacturing facilities all around the world.

Many things have changed in the past century, but what is always the same is a set of values, characterised by respect, trust and openness. The values of innovation, entrepreneurship, quality and stylish design were in the heart of Hermann Franke and continue to be at the heart of the business, as we enter a second century of smart and stunning design.

## GUARANTEED FOR HALF A CENTURY OF WONDER

Once you've realised the kitchen of your dreams, it's only natural you want to retain it for as long as possible. To do that, you need reliable products of outstanding quality and Franke is guaranteed never to let you down. A huge 50-year guarantee on our sinks means that your Franke sink will be with you through those big moments in life and be part of your family for a generation or more.



#### We're confident, so you can be too

Few other manufacturers can offer such a promise to you and that's because we are dedicated to the highest standards of design and craftsmanship. Our guarantee protects your sink against manufacturing defects for half a century.

#### Great guarantees on our other products

You also have the peace of mind of a superb guarantee on our taps, which protects against defective materials and workmanship in the valve mechanism for 5 years and covers you for coatings and finishes for 1 year (5 years for the Portfolio 55 Collection).

Our waste disposal units carry an 8-year guarantee as a minimum – which is unmatched by any other brand – with some models benefitting from a 10-year or even a lifetime guarantee. All Franke hoods are guaranteed for 2 years against material and manufacturing defects.

Full details of our guarantees can be found on our website, but no matter which Franke product you choose, you can look forward to many years of trouble-free use. It's a product that stays in your family home so long, it's almost part of the family.







#### Franke More in Store

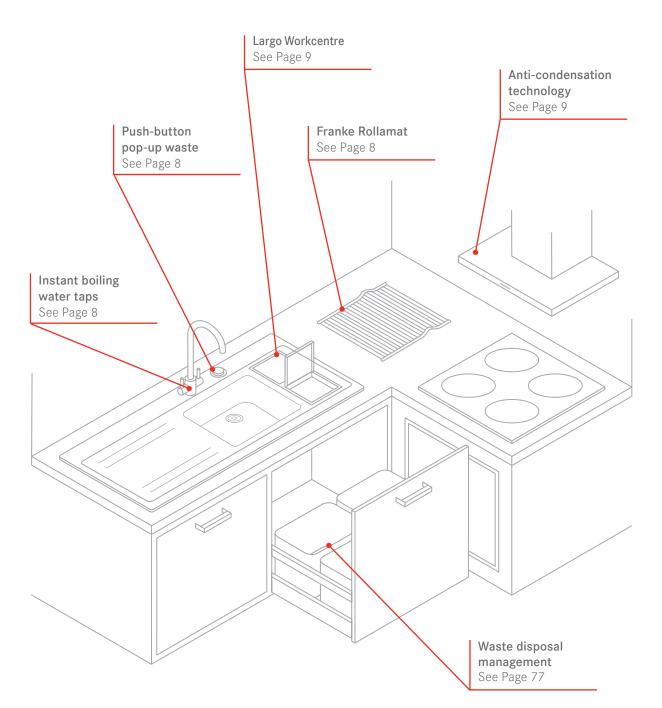
We believe that the best place to buy our products is in store. That's because you get a friendly face to listen to and offer expert advice. You also get an unrivalled opportunity to see and feel the quality of Franke for yourself.

That's why we created More in Store, an initiative to support our retailers in giving you great service and the best possible buying experience. What it means for you is more choice, better quality, more knowledge and unbeatable after sales support. Look out for stores displaying this logo and you will be assured of genuine, quality products and the high level of service you would expect. Find your nearest Franke retailer by using the Dealer Locator at www.franke.co.uk

# INNOVATION IS IN OUR DNA $\Im$

We continue to be passionate innovators and our aim is to constantly improve the look and usability of our designs. Staying at the forefront of the industry is vitally important to us, so we have continually enhanced manufacturing techniques and made pioneering use of new materials to explore exciting new design possibilities. This means our range is always evolving to include the very highest levels of form and function.







#### Franke Rollamat

The patented Franke Rollamat is a handy accessory, which can be used to drain glasses or crockery, but also doubles as a trivet to protect the work surface from hot and heavy cookware straight from the oven, hob or grill. When not in use, this innovative accessory can be rolled up and conveniently stored away. The Rollamat can be used on any work surface and therefore with any undermount sink, but will specifically fit the drainer on certain inset sinks.

ROLLAMAT	COMPATIBLE SINKS	SIZE	FUN No.	PRICE
Rollamat 30	SNX	298x410mm	112.0256.867	£67
Rollamat 38	MTK	383x344mm	112.0050.989	£67
Rollamat 40	KBV, MTG, MMX, PPX	400x400mm	112.0050.988	£67
Rollamat 42		468x420mm	112.0030.882	£67
Rollamat 44	PKX Undermount	468x440mm	112.0080.355	£67
Centinox	CEX (flat rods)	315x426mm	112.0173.411	£76



#### Push-button pop-up waste

A pop-up waste enables you to conveniently empty the bowl without putting your hands in the sink. The patented push-button system from Franke has been tested to not only give you an extremely robust feature, but it also looks great too.



### Instant Boiling Water Taps

Get instant 100°C water at your fingertips, straight from your kitchen tap, with Franke boiling water taps. Perfect for making drinks or getting meals underway in a flash, they combine safety, stylish design and cutting-edge technology. The Minerva tap offers hot, cold and boiling water, while the Omni is the world's first mechanical 4 in 1 tap, providing filtered water alongside hot, cold and boiling.







Many of our products have received awards for innovation and design such as the IF and Red Dot awards







#### Largo Workcentre

The Largo Workcentre proves that stunning design can actually make your life easier. Featuring two individually plumbed storage/waste areas and an innovative push button waste; it becomes the complete workstation for washing up and food preparation. The Largo provides an area that is as good looking as it is hard-working.



**Greenline technology** Equipped with a brushless motor and LED lamps allowing up to 85% of energy saving versus a standard motor.



Anti-condensation technology Revolutionary heated glass aimed to prevent condensation water droplets from beneath the hood whilst cooking.



#### Plug & Play technology

The Maris ceiling hood has been designed for easy installation, the plug & play technology allows for the product to be fully installed in less than 15 minutes.



# MATERIAL AND FINISH OPTIONS



Everyone has a different vision of what would make their kitchen wonderful, and that often begins with how they intend to use it. The demands on your sink will dictate which material is right for your kitchen, as each precision-engineered material has individual character and unique benefits. Our range covers everything from the latest trends to traditional favourites, so all you have to do is pick the one that best fits with your cooking style, your lifestyle and your personal style.



### Fragranite treated with Sanitized®

Fragranite is an exceptionally tough material which is highly resistant to burns, dents chips and stains. It was pioneered by Franke and contains 80% granite to form a unique material with a subtle sheen that is warm to the touch.

Kitchens can be a critical location for spreading bacteria and demand special attention to hygiene. On unprotected material, bacteria can multiply every 20 minutes making surfaces unhygienic. The integrated Sanitized® hygiene function in Fragranite sinks helps to keep this area clean and provides the sink with lasting protection. It does not replace normal cleaning but helps to keep surfaces free from bacteria. Tests have proven that Fragranite treated with Sanitized® reduces bacteria and microbe growth by 99%.



Ovster

Sanitized Actiresh

Active biocidal substance: silver ions. The silver ion locates the bacteria via the moisture and deactivates it.

Onyx

Stone Grey

Coffee



Polar White



#### **Stainless Steel**

Franke stainless steel sinks are made from premium quality chrome nickel steel, which looks stunningly beautiful, is highly resistant to staining, rust and corrosion - plus it won't chip, craze, flake or break. It's the most popular material - and for good reason: Stainless steel has a timeless quality that sits beautifully in a traditional or contemporary style kitchen, offering stunning good looks and a durability that helps keep it looking at its best for years.

Franke offers sinks in a selection of stainless steel finishes, so whether you prefer the more reflective qualities of the polished finish or the more subtle look of the silk or brushed finishes, which give a more matt sheen, there is a stainless steel solution for you.

and and	in was	
Silk	Brushed	Polished



#### Ceramic

Ceramic sinks have been a popular choice for years and combine well with a variety of work surfaces such as wood, glass and granite. Ceramic sinks have a smooth, impervious surface, which is resistant to all standard household chemicals. It's a very hardwearing choice that stands up to heat, staining and impacts with ease.



Black



#### Glass

Franke uses a combination of toughened safety glass and stainless steel bowls to cope with even the most demanding hard wearing environment. Perfect for that modern, aesthetic statement in the kitchen.



Black



# CHOOSING YOUR PERFECT SINK

As the kitchen sink is seen as the heart of the kitchen, it's the perfect starting point for creating your dream kitchen. Let your imagination run free with a range of fabulous options to help you maximise space and accentuate the look of the entire room. There are however certain functional considerations to take into account and the following information will help to ensure that your ideal sink is the perfect fit for your ideal kitchen.

#### Installation formats

Sinks can be installed in 3 ways depending on your kitchen worktop and your preference:



#### Inset sinks

Inset sinks are installed from above into a pre-prepared hole in your worktop. It gives you the widest range of sink shapes, sizes and styles to choose from.

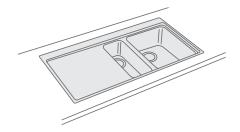


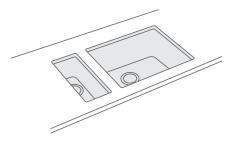
#### Undermount sinks

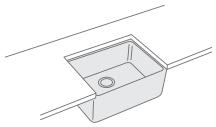
Undermount sinks are installed underneath the worksurface and therefore require a solid surface worktop such as granite or wood, they are not compatible with laminate worksurfaces.



#### **Belfast sinks** Belfast sinks can be used as either a freestanding feature with brackets or sit on top of base units.









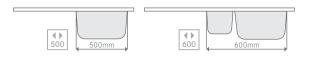


We have more detailed information on sink styles and installation advice for you at **franke.co.uk/sinkstyles** 



### Measuring your cabinet width

It is essential to correctly measure the cabinet width where your sink will be installed. The bowl, or bowls in the case of a multi-bowl sink, will need to fit into this space. Each sink in this brochure will show a cabinet size, and your cabinet width needs to be equal to or greater than the stated measurement.



### Bowl and drainer configuration

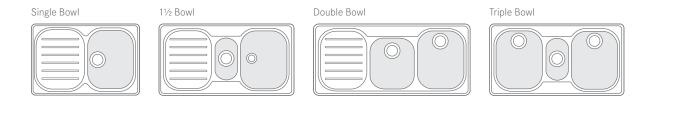
The type and position of your bowl depends on how you intend to use your sink. If you like room to clean large items like grill pans, a larger single bowl may be best for you, or for a multi-functional purpose, you may prefer the versatility of 2 separate working bowls. For multi-bowl undermount sinks, it is important to decide which side you require the smaller bowl.

The drainer location is also an important consideration. For many sinks you will need to choose the specific version you prefer – with drainer on the left or right hand side. Whereas other sinks are reversible which indicates the drainer can be positioned on either side. Please check which format suits your kitchen best before ordering.

#### Exploring the full range

This brochure demonstrates the huge breadth of styles available but in some ranges there are several configurations to choose from in the same style. When this applies, you will find the symbol below indicating the number of extra configurations available.





### Plumbing kits

Franke Plumbing kits are designed to assist in optimising the underside of the cabinet space and in many cases provide for better utilisation of under-sink storage.

Franke Siphon plumbing kits are made of rigid grey polypropylene and are the hygienic solution to a Franke sink waste system. Siphon plumbing kits have a manifold with an incline and an air vent for faster water disposal. The relevant plumbing kit is shown with each sink throughout the brochure.



Siphon 1 (for single bowl sinks) 112.0059.946




**Siphon 2** (for 2 bowl sinks) 112.0052.536

Ţ

**Siphon 3** (for 3 bowl sinks) 112.0083.810

# DETAILS THAT MAKE THE DIFFERENCE

At first glance, some features seem to be little more than decoration; others, you may not even notice at all. Sometimes however, small details can make a huge difference. Whether it's to save you time, make cleaning easier, boost performance or simply provide an efficient solution for life's little challenges, every aspect of a Franke sink is carefully designed to make life easier.





#### Advanced waste systems

Franke sinks are equipped with stainless steel basket strainer wastes which can be used to prevent foodstuffs from entering the waste system. But the attention to detail does not stop there; underneath the sink Franke waste kits may include such features as Sanitized<sup>®</sup> anti-bacterial properties and fast flowing air vent systems, whilst always ensuring they are as low-profile as possible, allowing you to benefit from extra cupboard space.



#### Deeper bowls

Many Franke stainless steel sink bowls are formed using a manufacturing technique known as deep-drawing and annealing. The bowls are formed using a 2-stage process which starts with deep drawing a flat sheet of steel. The annealing process allows the end result of the bowls to be deeper, without compromising the integrity of the steel.



#### Hygienic Overflow

Many Franke sinks come with a Hygienic Overflow, which offers versatility for cleaning. Simple removal of the logo plate reveals the overflow aperture for easy, hygienic cleaning.



#### Heat & sound insulation

All Franke stainless steel bowls are sound insulated to reduce the sound of water in the bowl. This is achieved by rubber insulation pads under the sink, or by a sprayed dynaphon layer, applied during manufacture. The grey dynaphon spray also insulates, minimising heat escaping from the bowl, keeping water warmer for longer.





#### Sink Accessories

It's the little things that make life extra special, so we've developed a range of extras to do just that. People use their sink in different ways, so these products correspond to common kitchen activities, complement the design of your Franke sink and turn it into the ultimate multi-purpose workstation.



To see the full range of accessories available for each sink visit **franke.co.uk** 

#### Waste Disposal Units

Clever design frees the kitchen of unsightly and unhygienic organic household waste, leaving you to enjoy a clean and tidy kitchen. With an ease of use that's hard to beat it can even take the most mundane of daily chores and turn it into a little guilty pleasure.

Thanks to a permanent magnet motor, Franke Turbo Plus Waste Disposal Units reach high speed in a split second, producing more torque per kilo than any other of its type. Whilst running water through the unit, food waste is instantly liquefied into fine particles that are easily flushed through the pipework system.








#### **Kitchen Solutions**

Everything in the kitchen should flow smoothly, not just the tap. That's why we create products to make your life easier in the kitchen and that help to maintain a tidy working environment.

The inset waste bin sits neatly in the countertop so food waste can be quickly and hygienically disposed of, while maintaining a minimalist look, and the Franke waste sorter range has multiple solutions to aid in the environmentally friendly disposal of waste.

# TAPS WORTH TALKING ABOUT

Explore endless shape, line and contour possibilities to make an ordinary kitchen something special. The Franke tap range provides your kitchen with a focal point – and in some cases, a talking point. Featuring cutting edge design and a whole host of innovative features to enhance your lifestyle – from filtered cold water, to instant boiling water – the range spans the entire spectrum of form and function.





#### Instant boiling water taps

Get instant 100°C water at your fingertips, straight from your kitchen tap, with Franke boiling water taps. Perfect for making drinks or getting meals underway in a flash, they combine safety, stylish design and cutting-edge technology.



#### Mixer taps

Our wonderful range spans the entire spectrum of design, from traditional bridge taps to the chic practicality of a chef's style tap. Many have features to simplify meal preparation and kitchen tasks so that the everyday can become wonderful.



#### Filtered water taps

Our FilterFlow taps deliver hot, cold and filtered water in high style. No need to buy bottled water and you can even do your bit for the environment.

#### Tap flow rates explained

## Before choosing your Franke tap it is essential to check whether you have a high or low pressure water system.

If your property has a low pressure water system you will need to check the flow rating of the taps before you make a purchase. If you install a tap with a low flow rating into a low pressure water system you may be disappointed with the flow of water from your tap. In these instances it will be difficult to achieve a suitable mixed flow of water through the tap as the cold mains water is delivered at a higher pressure and will overpower the weaker hot water pressure.

If you have a high pressure system in your home, such as a combi-boiler or pumped system, you should be able to choose from the full range of taps in our range. We strongly recommend that your plumber or installer checks the water pressure in your home before making a purchase.







#### Low pressure (Gravity-fed system)

You have a cold water tank in your attic and a hot water tank in your airing cupboard. You should choose taps which state they are suitable for a low pressure system.





#### High pressure (Combi-boiler system)

You have a boiler unit but no hot water cylinder, the boiler unit is usually found in the kitchen and delivers hot water on demand. You should be able to choose from most of our taps.


#### High pressure (Pumped system)

You have a hot water cylinder with an expansion vessel on top (often called Megaflo), usually found in the airing cupboard, but you do not have a cold water tank. You should be able to choose any of our taps.

This symbol indicates the tap will work with a low pressure system, delivering at least 4 litres per minute of hot water at 0.3 bar pressure.

# ADVANCED EXTRACTION FROM FRANKE

Years of research and development have gone into producing the most advanced extraction hoods available today and our passion for perfection has gone into making them exceptional. The robust build quality and innovative features are there for all to appreciate. Every effort has been made to make this range of hoods the last word in both style and performance.





The clean, contemporary styling conceals highly efficient extraction technology. They're powerful enough to keep the kitchen clear of steam, smoke and odours – just because you have a passion for cooking, it doesn't mean you want to relive it the next morning.





## Why every kitchen needs a Franke decorative hood

Apart from offering a design statement in the kitchen, a Franke extraction hood simply makes cooking the joy it should be.

Cooking leads to a build-up of steam and vapour within the room. This can cause wet walls and furniture and leads to all sorts of problems – from peeling wallpaper to mould spots. Kitchen units and doors can also be affected as they absorb water and begin to stick. Even cooking oils can be vapourised and leave an unsightly oily film around the cooker and units. There is also the problem with cooking smells that can spread through the house and linger.





The powerful extraction capabilities of Franke hoods will remove virtually all steam and strong cooking odours from the kitchen. All airborne grease will also collect on the washable grease filters. Yet despite being such an efficient extractor, Franke hoods are remarkably quiet when in operation.

# COMPLETE YOUR KITCHEN DREAM WITH FASE

#### Find a sink to suit your style

To help you navigate the wide range of design, installation and functionality considerations surrounding your choice of sink, you'll have detailed information at your fingertips. Each option is explained fully over the following pages, but the handy pull-out flap gives you an at-a-glance reference guide.

#### 2 Add your perfect tap

Franke taps combine outstanding performance and stunning design to suit your taste - whatever it may be. Our taps are designed to fit a standard 35mm tap hole (except where indicated). It is also important to identify whether your home has a high or low pressure water system, as it will affect your choice of tap - your installer or kitchen retailer should be able to help with this.

#### 3 Choose accessories & extras

We also have a number of stylish and innovative products that are specifically designed to enhance the aesthetic and functionality of your sink, streamlining kitchen tasks to preserve its look and longevity.

#### 4 Consider a Co-ordinated Designer Pack

Our comprehensive range puts countless design combinations at your fingertips, so to help make your decisions easier, we have devised Designer Packs that co-ordinate essential items into one stylish package. Each pack comprises a sink, a complementary tap and in some cases, matching accessories to complete the look.

#### 5 Discover full kitchen solutions

A working kitchen doesn't have to be a cluttered kitchen. Our range of clever storage and waste products help to maintain a clean and clear space for those with even the busiest of lifestyles.

#### 6 Select a complementary hood


With the functionality to efficiently extract cooking odours and vapours from the kitchen and the elegant style to make a design statement, browse through the full range of Franke hoods to find your perfect kitchen companion.























## STAINLESS STEEL INSET SINKS

Whatever your dream kitchen looks like and whatever you enjoy doing in it, there's a Franke sink to suit. Making it wonderful requires the best, so all our steel sinks are made from the finest quality chrome nickel stainless steel, which is the perfect material for cleanliness and hygiene. These sinks not only look beautiful, but are resistant to staining, chipping, rust and corrosion. With a long history as the world's premium brand in kitchen sinks, you can be confident that you are buying a quality product with premium features. In fact, we are so confident about the quality of manufacture that we offer a 50-year guarantee on all Franke sinks.



The innovative Largo Workcentre sink is so well designed that it actually makes kitchen chores much less of a bore. It is the most complete kitchen solution Franke has ever created, featuring all the style and functionality of a conventional sink, but with the added convenience of two push activated, soft-touch compartments. These can be used for storing washing-up items out of sight and as an area for disposing of food waste, and are plumbed so that any excess water drains away to keep the area clean and tidy. The rear compartment is removable allowing easy movement of collected food waste.

THE LARGO WORKCENTRE

Other features include a pop-up waste that is operated via a push-button, so that you can empty the bowl without putting your hands in the sink. Add to this accompanying accessories as standard, such as a chopping board and strainer bowl, and you'll see that the Largo is a workstation that does most of the hard work for you.



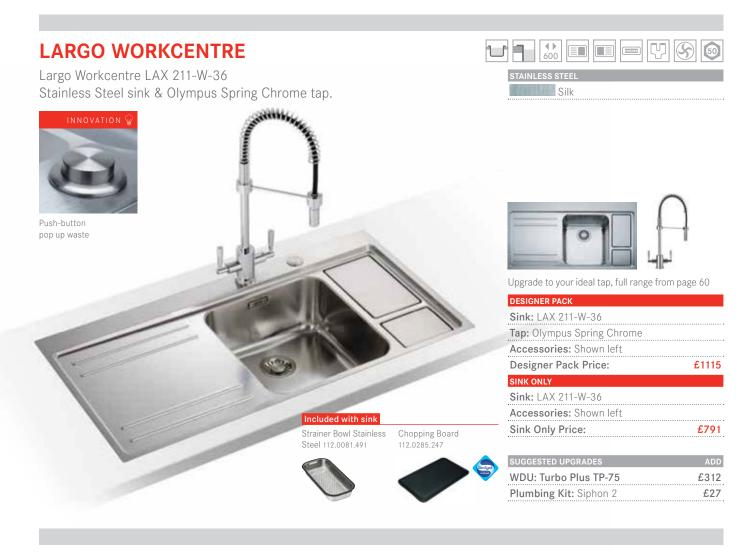


Ø

° € C C C







## LARGO

LARGO Butler Bin & Box

The separate Largo Butler Bin & Box can be installed as a useful accompaniment to any sink, providing a discrete area to store utensils and to dispose of food waste.




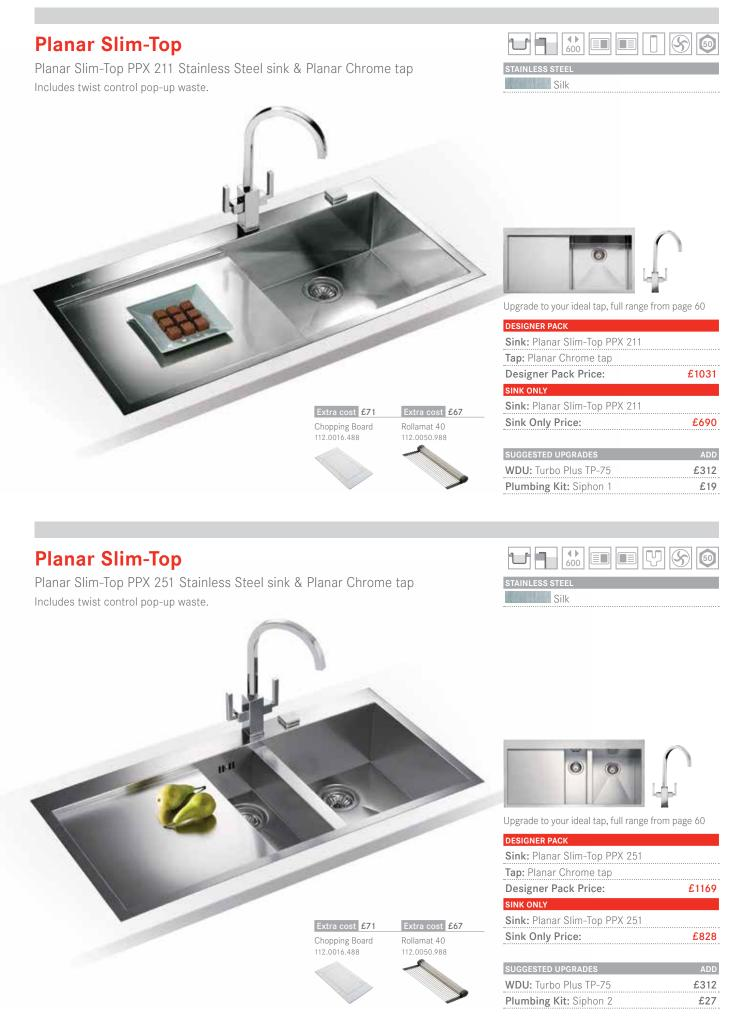
Silk

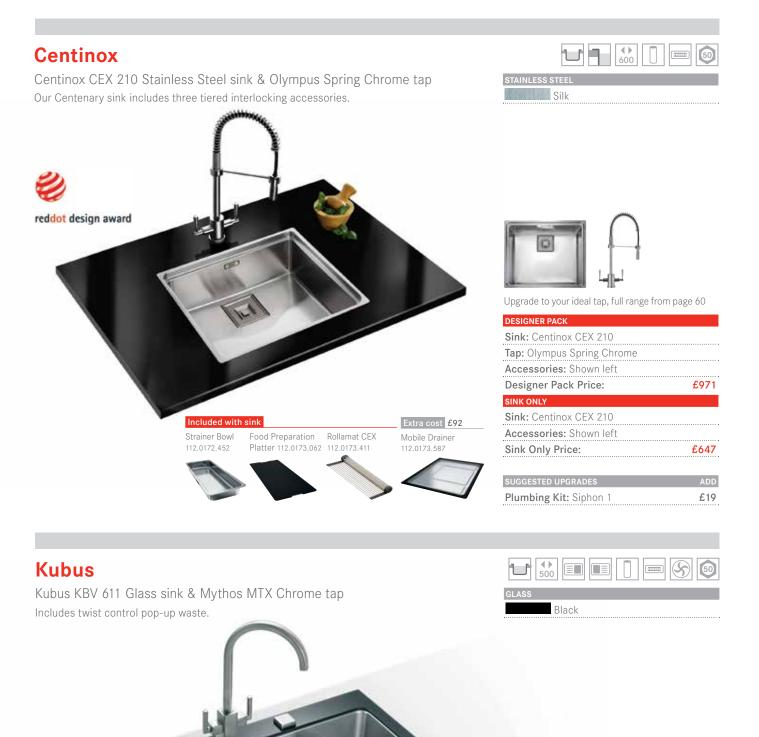
BUTLER BIN & BOX ONLY	
Sink: Butler Bin & Box only	£294
	•
SUGGESTED UPGRADES	ADD

Plumbing Kit: Siphon 1

£19







Extra cost £67

Rollamat 40 112.0050.988

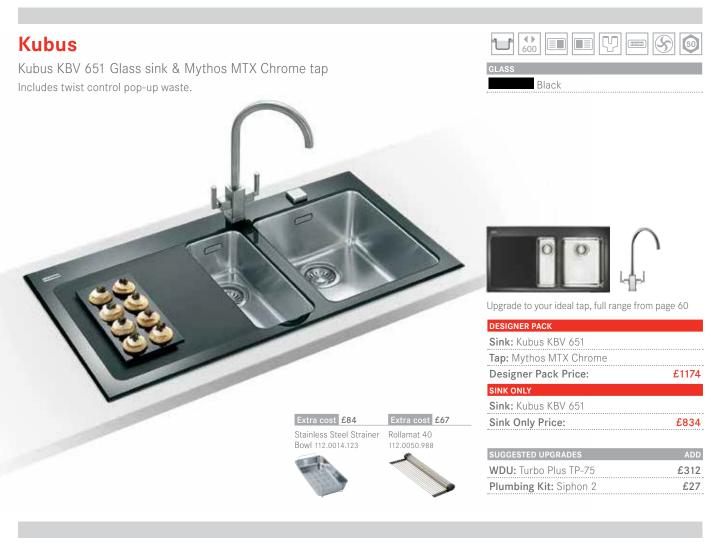
Extra cost £84 Stainless Steel Strainer

Bowl 112.0014.123



Upgrade to your ideal tap, full range from page 60

DESIGNER PACK	
Sink: Kubus KBV 611	
Tap: Mythos MTX Chrome	
Designer Pack Price:	£1002
SINK ONLY	
Sink: Kubus KBV 611	
Sink Only Price:	£662
SUGGESTED UPGRADES	ADD
WDU: Turbo Plus TP-75	£312
Plumbing Kit: Siphon 1	£19



### **Mythos Slim-Top**

Mythos Slim-Top MMX 211 Stainless Steel sink & Mythos MTX Chrome tap Includes push button pop-up waste.








Upgrade to your ideal tap, full range from page 60

	pa80.00
DESIGNER PACK	
Sink: Mythos Slim-Top MMX 211	
Tap: Mythos MTX Chrome	
Accessories: Shown left	
Designer Pack Price:	£950
SINK ONLY	
Sink: Mythos Slim-Top MMX 211	
Accessories: Shown left	
Sink Only Price:	£610
SUGGESTED UPGRADES	ADD
WDU: Turbo Plus TP-75	£312
Plumbing Kit: Siphon 1	£19







Sink incorporates the revolutionary Slimfix clip® system. Extra cost £104 Stainless Steel Strainer Bowl 112 0057 850



Extra cost £67 Rollamat 42 112.0030.882 Accessories: Shown left

Sink Only Price:

SUGGESTED UPGRADES

WDU: Turbo Plus TP-75

Plumbing Kit: Siphon 2



£537

ADD

£312

£27



#### Sinos

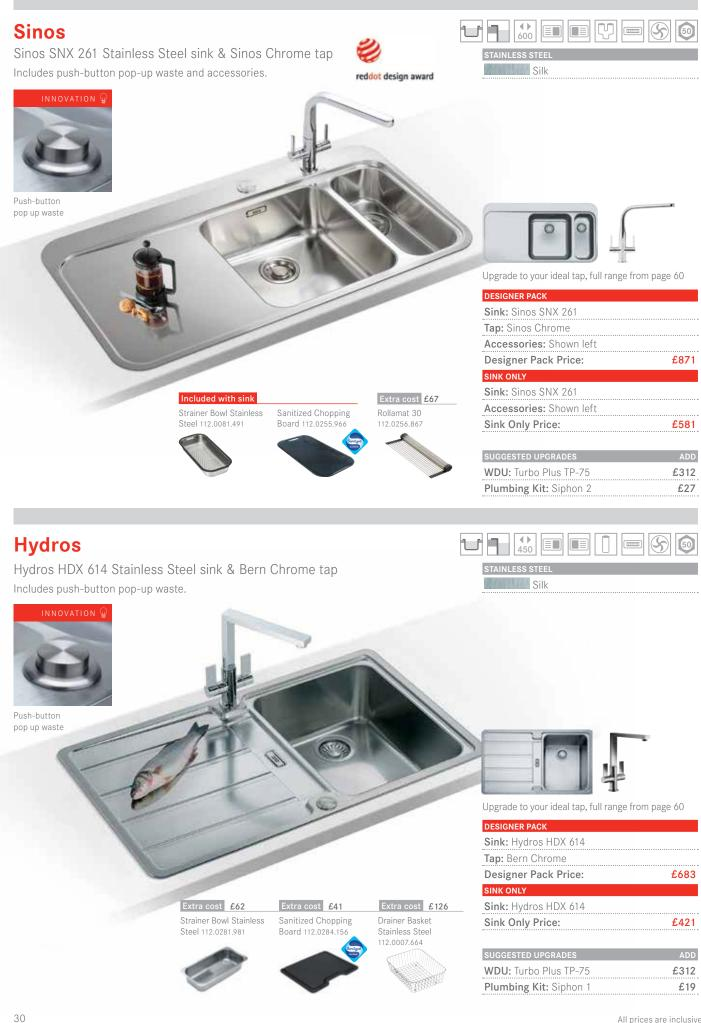
Sinos SNX 251 Stainless Steel sink & Sinos Chrome tap Includes push button pop-up waste and accessories.

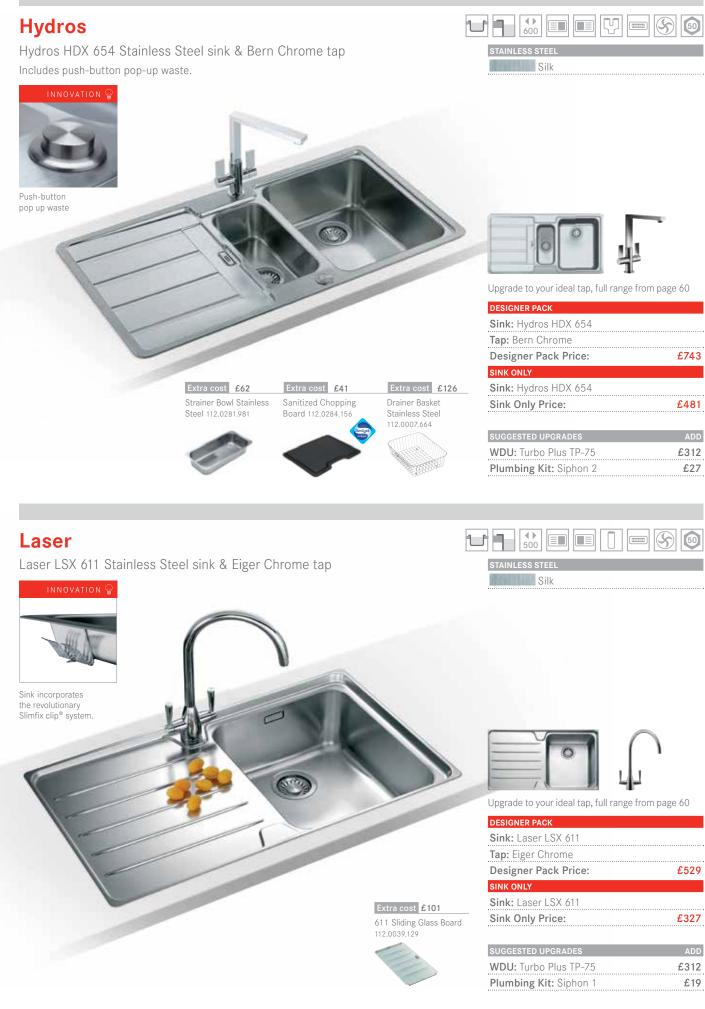



reddot design award











### **Compact Plus**

Compact Plus CPX P 611 780 Stainless Steel sink & Davos 'J' Chrome tap Model will not accommodate taps with a base diameter over 55mm.

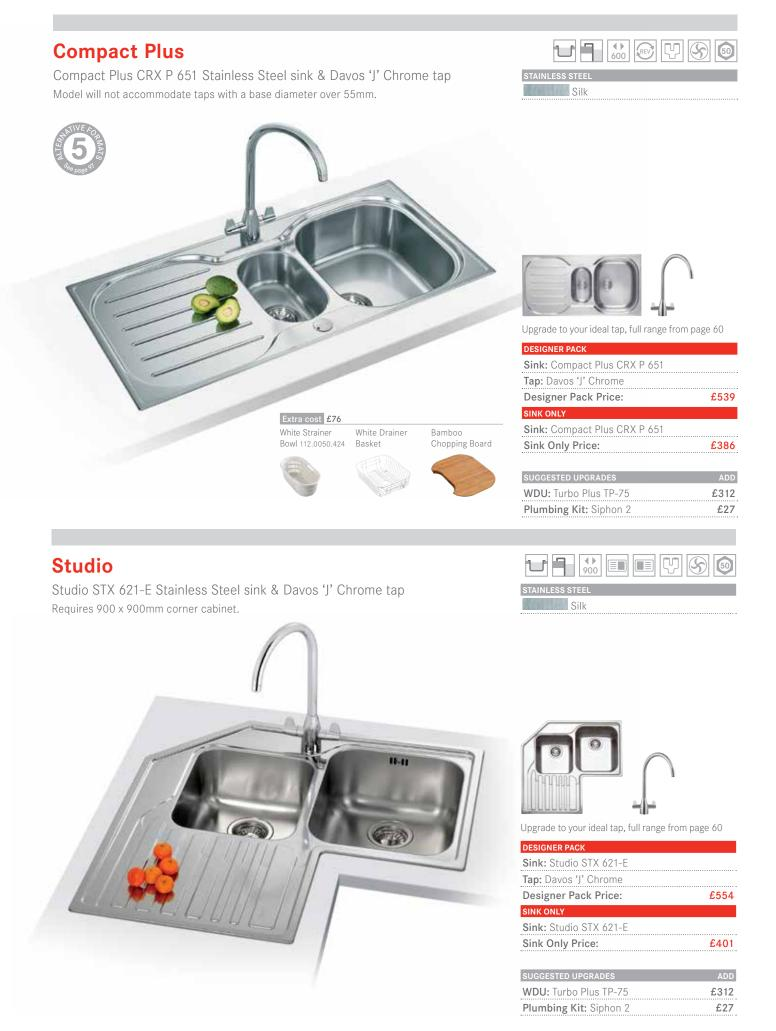


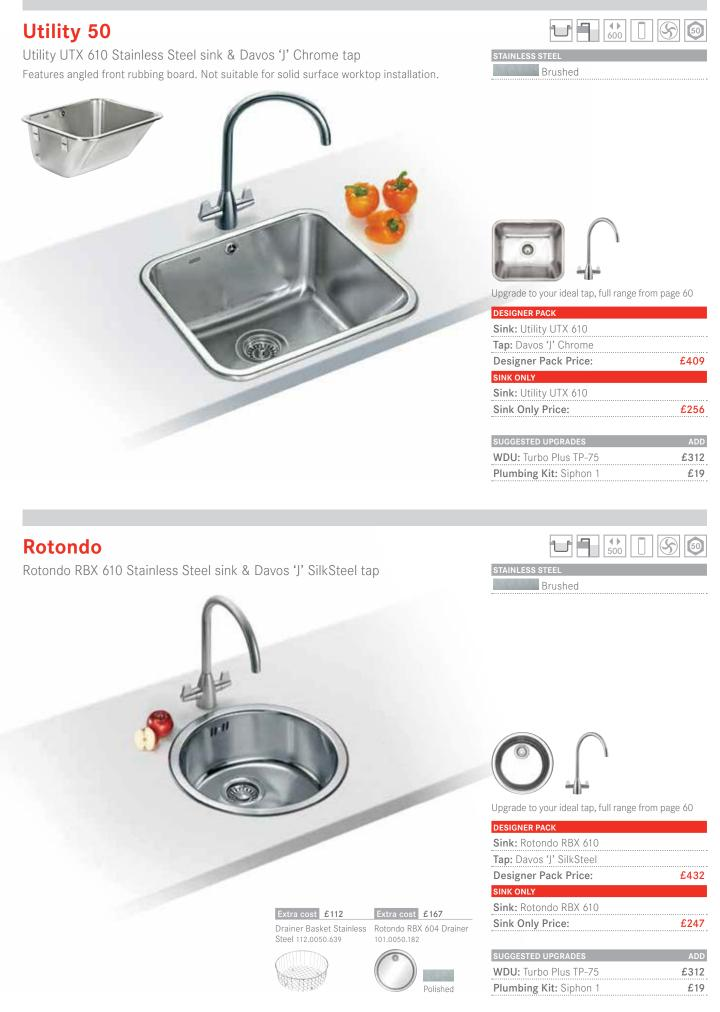




Upgrade to your ideal tap, full range from page 60

DESIGNER PACK	
Sink: Compact Plus CPX P 611 780	
Tap: Davos 'J' Chrome	
Designer Pack Price:	£479
SINK ONLY	
Sink: Compact Plus CPX P 611 780	
Sink Only Price:	£326
SUGGESTED UPGRADES	ADD
WDU: Turbo Plus TP-75	£312
Plumbing Kit: Siphon 1	£19





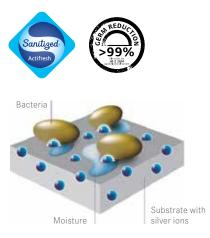
# Rondo Rondo RNX 610 Stainless Steel sink & Davos 'J' Chrome tap STAINLESS STEEL Brushed Upgrade to your ideal tap, full range from page 60 DESIGNER PACK Sink: Rondo RNX 610 Tap: Davos 'J' Chrome £333 Designer Pack Price: SINK ONLY Sink: Rondo RNX 610 Sink Only Price: £180 SUGGESTED UPGRADES ADD Plumbing Kit: Siphon 1 £19



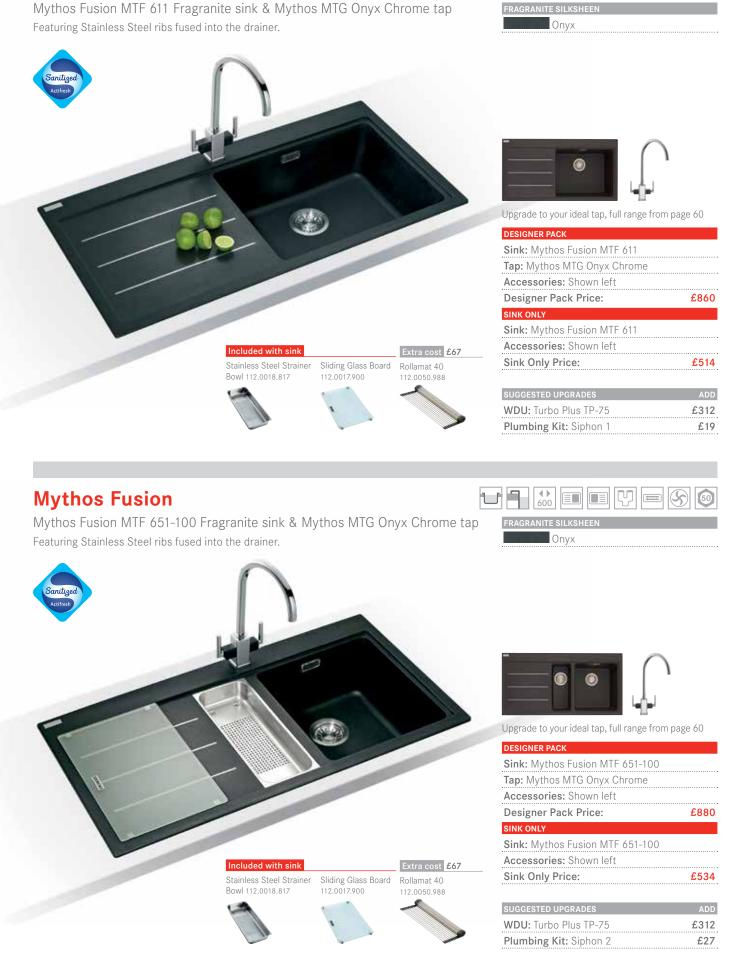
# FRAGRANITE TREATED WITH SANITIZED®

Fragranite is a durable and versatile material, which offers a whole host of aesthetic and practical benefits. The rich colour of the surface will not fade over time and won't stain or mark. As it's also heat, impact and scratch proof, it's the perfect material for the busiest family homes.

What really makes Fragranite wonderful is its Sanitized® treatment, which reduces bacteria and microbe growth by 99%, helping to keep the whole area clean and provides long-lasting protection.



Active biocidal substance: silver ions. The silver ion locates the bacteria via the moisture and deactivates it.



**Mythos Fusion** 

# Mythos Mythos MTG 611 Fragranite sink & Mythos MTX Chrome tap. Low includes Rollamat accessory. Image: Control of the control o

# FRAGRANITE SILKSHEEN Polar White Coffee Onyx Oyster Stone Grey NEW



Upgrade to your ideal tap, full range from page 60

DESIGNER PACK	
Sink: Mythos MTG 611	
Tap: Mythos MTX Chrome	
Accessories: Shown left	
Designer Pack Price:	£790
SINK ONLY	
Sink: Mythos MTG 611	
Accessories: Shown left	
Sink Only Price:	£450
SUGGESTED UPGRADES	ADD
WDU: Turbo Plus TP-75	£312
Plumbing Kit: Siphon 1	£19

# **Mythos**

Mythos MTG 651-100 Fragranite sink & Mythos MTG Onyx Chrome tap. Now includes Rollamat accessory.

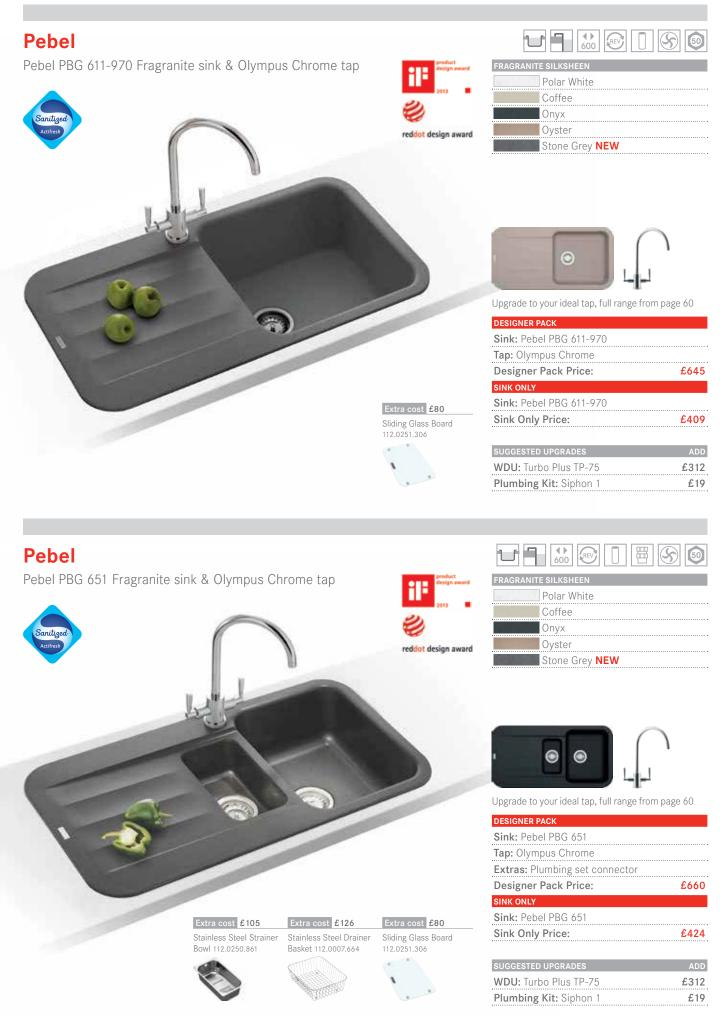






Stone Grey NEW

DESIGNER PACK	
Sink: Mythos MTG 651-100	
Tap: Mythos MTG Onyx Chrome	
Extras: Plumbing set connector	
Accessories: Shown left	
Designer Pack Price:	£812
SINK ONLY	
Sink: Mythos MTG 651-100	
Accessories: Shown left	
Sink Only Price:	£466
SUGGESTED UPGRADES	ADD
WDU: Turbo Plus TP-75	£312
Plumbing Kit: Siphon 1	£19





# CERAMIC SINKS

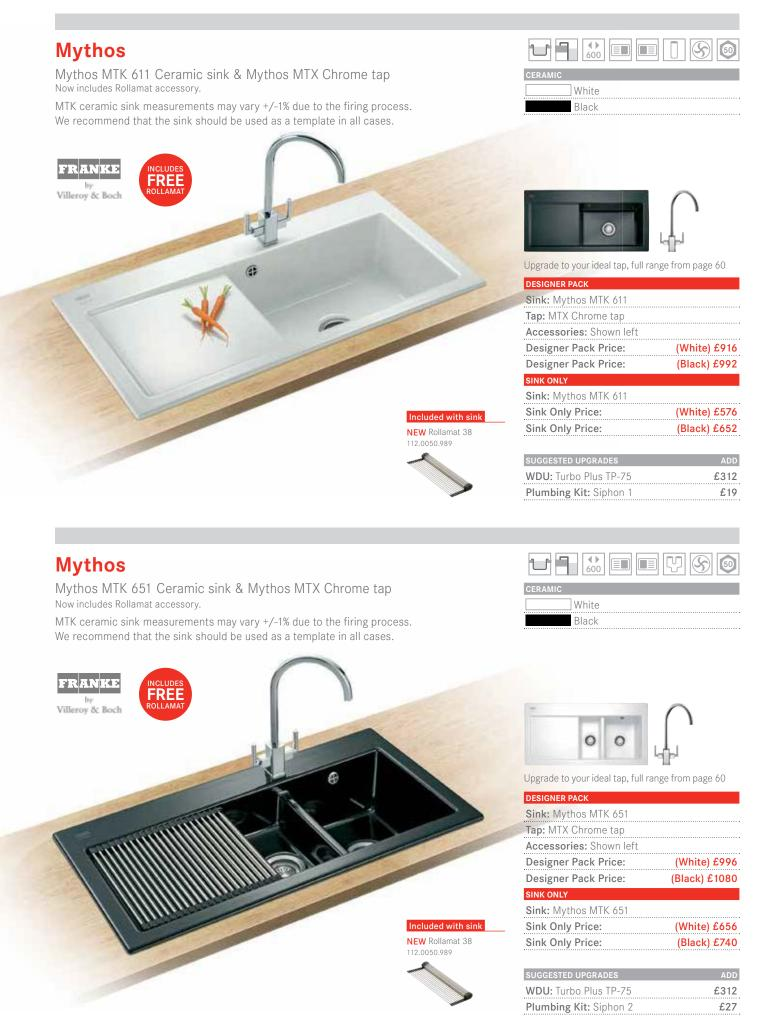
Ceramic sinks combine beautifully with a variety of work surfaces such as wood, glass and granite. It's no wonder they have been a popular choice for years and their smooth, impervious surface is resistant to all standard household chemicals, making it perfect for modern, hardworking kitchens. It's a durable choice that stands up to heat, staining and impact with ease; so there's much more to ceramic than silky smooth good looks.



by Villeroy & Boch

This logo indicates the sink has been produced in partnership with leading ceramic brand Villeroy & Boch.





# Franke by V&B Franke by V&B VBK 651 Ceramic sink & Eiger Chrome tap VBK ceramic sink measurements may vary +/-1% due to the firing process. We recommend that the sink should be used as a template in all cases. Supplied with 11/2" waste with hand plug in small bowl. FRANKE Villeroy & Boch

# 

White



Upgrade to your ideal tap, full range from page 60

DESIGNER PACK	
Sink: Franke by V&B VBK 651	
Tap: Eiger Chrome	
Designer Pack Price:	£836
SINK ONLY	
Sink: Franke by V&B VBK 651	
Sink Only Price:	£634
SUGGESTED UPGRADES	ADD
WDU: Turbo Plus TP-75	£312
Plumbing Kit: Siphon 2	£27

# Aspen ANK 611 Sink

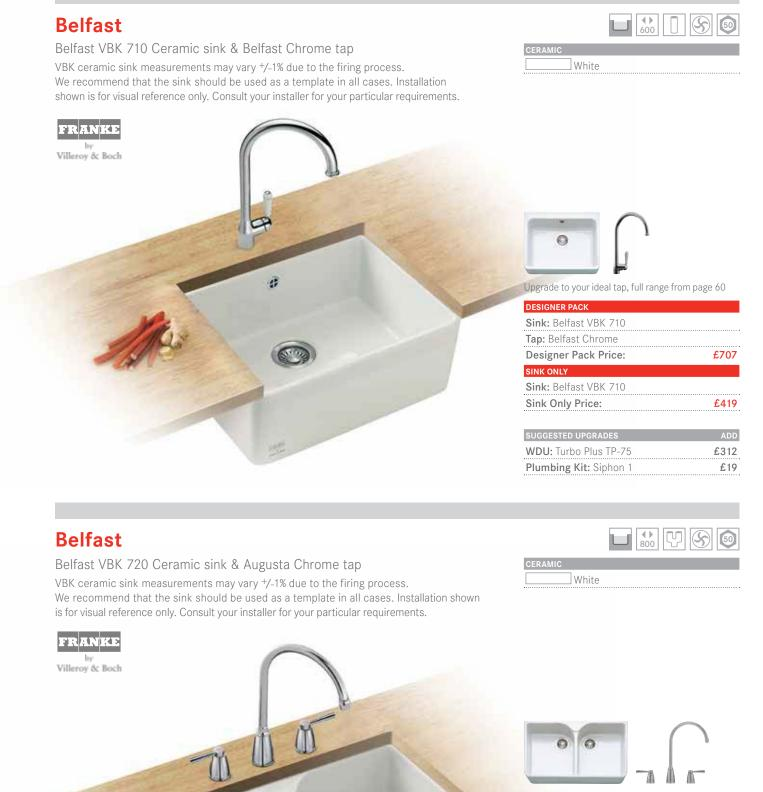
FRANKE by Villeroy & Boch

Aspen ANK 611 Ceramic sink & Star Chrome tap ANK ceramic sink measurements may vary +/-1% due to the firing process. We recommend that the sink should be used as a template in all cases.

White



DESIGNER PACK	
Sink: Aspen ANK 611	
Tap: Star Chrome	•••••••
Plumbing Kit: Siphon 1	•••••••••••••••••••••••••••••••••••••••
Designer Pack Price:	£764
SINK ONLY	
Sink: Aspen ANK 611	
Sink Only Price:	£474
SUGGESTED UPGRADES	ADD
WDU: Turbo Plus TP-75	£312
Plumbing Kit: Siphon 1	£19



DESIGNER PACK	
Sink: Belfast VBK 720	
Tap: Augusta Chrome	
Designer Pack Price:	£901
SINK ONLY	
Sink: Belfast VBK 720	
Sink Only Price:	£586
SUGGESTED UPGRADES	ADD
WDU: Turbo Plus TP-75	£312
Plumbing Kit: Siphon 2	£27

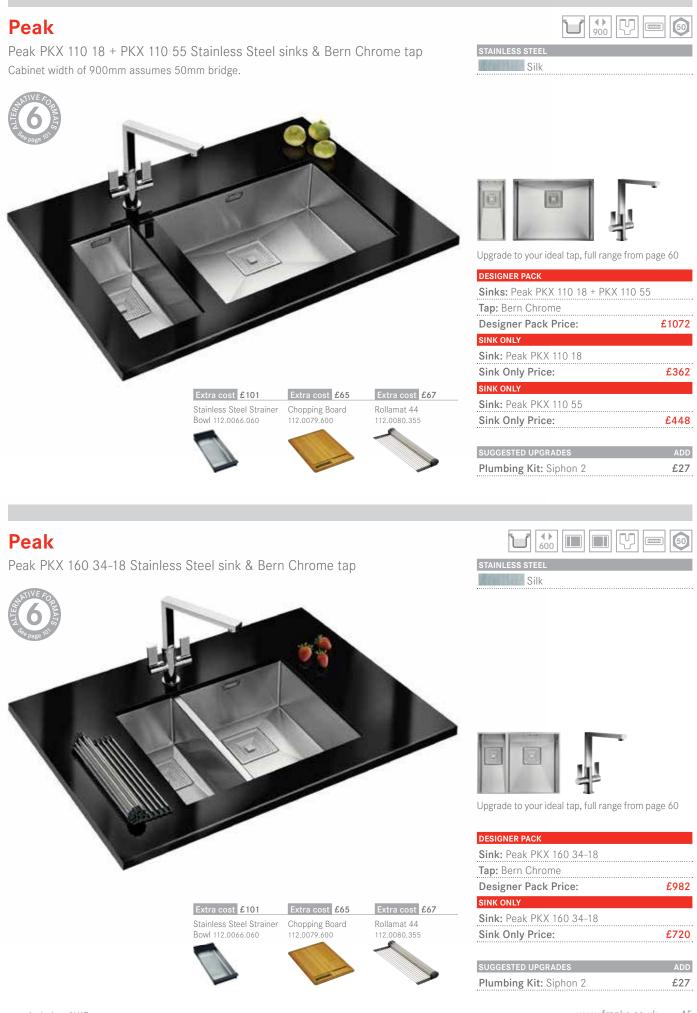


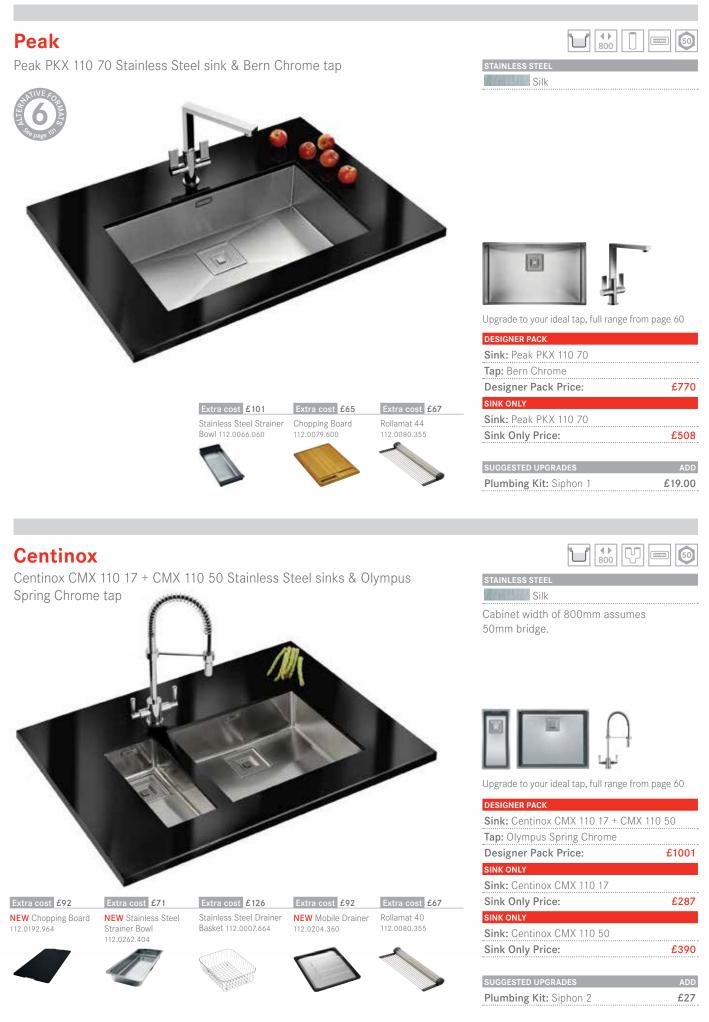


# **STAINLESS STEEL** UNDERMOUNT SINKS

It's your kitchen, so why should you compromise on style or performance? Stainless steel undermounts are particularly easy to clean and exceptionally durable, so luckily you don't have to.

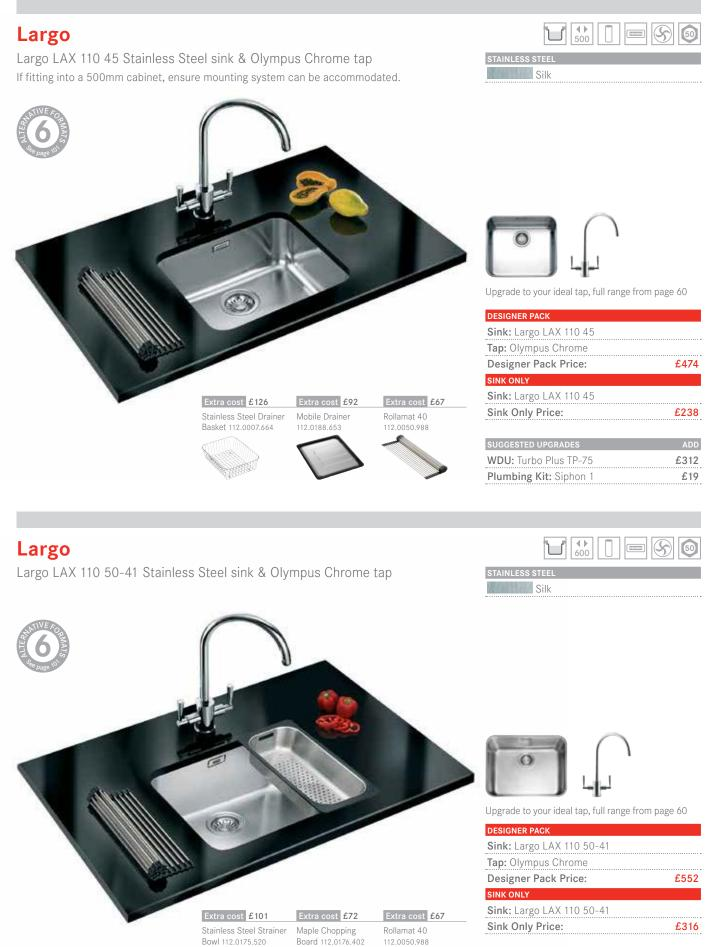
They give a flawless, uninterrupted look to your kitchen and for solid work surfaces such as granite and wood, a stainless steel undermount sink clips directly underneath the surface to provide a work area that is practical and hygienic.



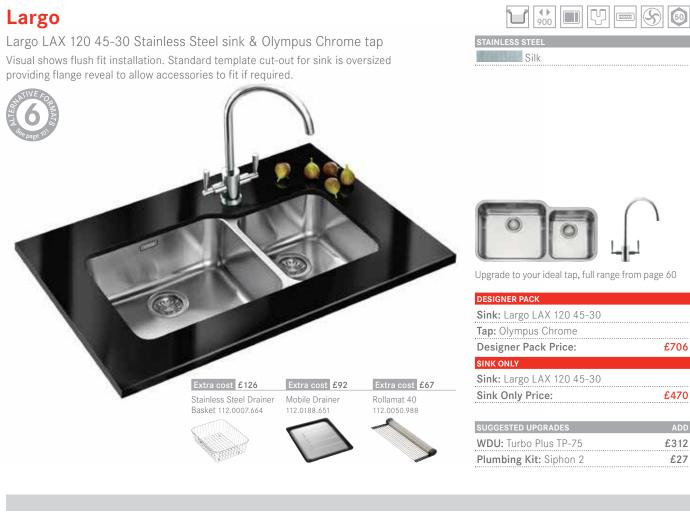


All prices are inclusive of VAT





SUGGESTED UPGRADES	ADD
WDU: Turbo Plus TP-75	£312
Plumbing Kit: Siphon 1	£19



# Largo

Largo LAX 120 36-36 Stainless Steel sink & Olympus Chrome tap Visual shows flush fit installation. Standard template cut-out for sink is oversized providing flange reveal to allow accessories to fit if required. 



Silk

DESIGNER PACK	
Sink: Largo LAX 120 36-36	
Tap: Olympus Chrome	
Designer Pack Price:	£723
SINK ONLY	
Sink: Largo LAX 120 36-36	
Sink Only Price:	£487
SUGGESTED UPGRADES	ADD
WDU: Turbo Plus TP-75	£312
Plumbing Kit: Siphon 2	£27

# STAINLESS Upgrade to your ideal tap, full range from page 60 DESIGNER PACK Extra cost £84 Extra cost £34 Extra cost £56 Extra cost £92 Stainless Steel Strainer Chopping Board 112.0014.124 Mobile Drainer 112.0188.651 Stainless Steel Drainer Bowl 112.0014.122 Grille 112.0014.121 ł

# **Kubus**

**Kubus** 

Visual shows flush fit installation.

Kubus KBX 160 34-16 Stainless Steel sink & Mythos MTX Chrome tap Visual shows flush fit installation. Standard template cut-out for sink is oversized providing flange reveal to allow accessories to fit if required.

Extra cost £54

Bowl 112.0014.123

Stainless Steel Strainer

Extra cost £34

Grille 112.0014.121

Stainless Steel Drainer

Kubus KBX 110-70 Stainless Steel sink & Mythos MTX Chrome tap



Extra cost £92 Mobile Drainer 112.0188.651

Extra cost £56

Chopping Board 112.0014.124



Upgrade to your ideal tap, full range from page 60

DESIGNER PACK	
Sink: Kubus KBX 110-70	
Tap: Mythos MTX Chrome	
Designer Pack Price:	£780
SINK ONLY	
Sink: Kubus KBX 110-70	
Sink Only Price:	£440
SUGGESTED UPGRADES	ADD
WDU: Turbo Plus TP-75	£312
Plumbing Kit: Siphon 1	£19

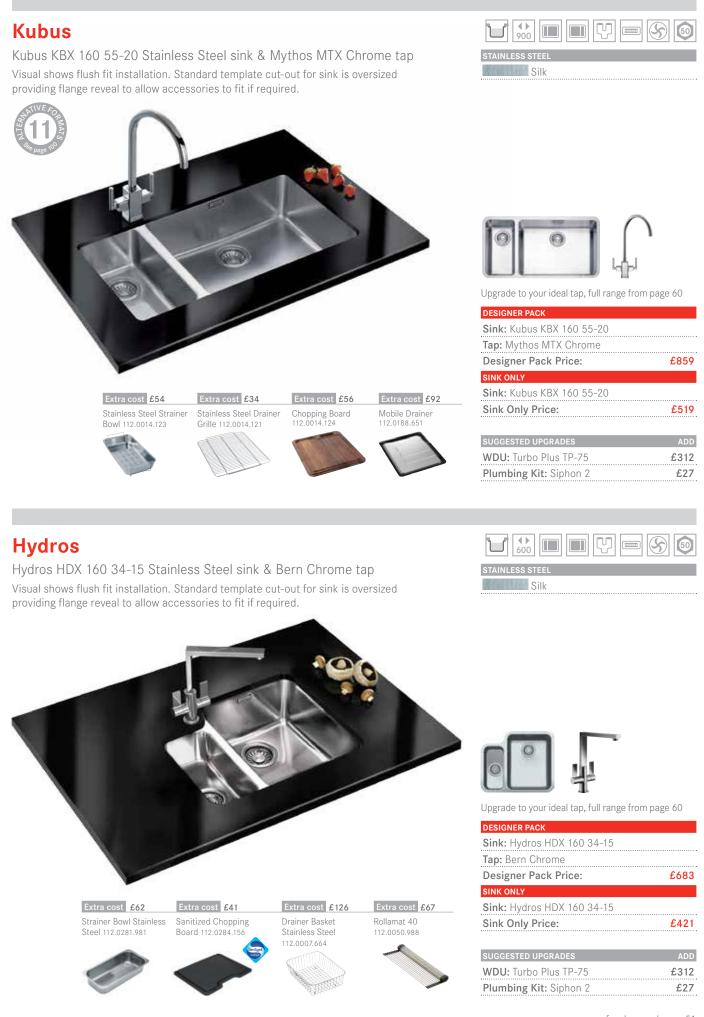
Ľ	<b>♦</b> 600		Ų	TEXANDE	G	50
STAINL	ESS ST	EEL				
1. 1	S	ilk				

Sink: Kubus KBX 160 34-16	
Tap: Mythos MTX Chrome	
Designer Pack Price:	£797
SINK ONLY	
Sink: Kubus KBX 160 34-16	
Sink Only Price:	£457
SUGGESTED UPGRADES	ADD
WDU: Turbo Plus TP-75	£312
Plumbing Kit: Siphon 2	£27



# 

STAINLESS STEEL Silk





# **CERAMIC** AND **GRANITE** UNDERMOUNT SINKS

Wonderful spaces should simply flow. With undermount sinks, there is nothing to break the smooth flow of your solid granite or wood worksurface. A granite undermount sink provides a subtle complement to your kitchen design, or alternatively create a bold contrast to granite surfaces with the striking look of a ceramic sink. Either option represents a hardwearing, durable choice that turns a kitchen into a work area that's a pleasure to be in.

FRANKE

by Villeroy & Boch

This logo indicates the sink has been produced in partnership with leading ceramic brand Villeroy & Boch.



# 

# **'**





Upgrade to your ideal tap, full range from page 60

DESIGNE	R PACK		
Tap: My	•••••	BG 110 16 X Chrome	 10 50 £889
SINK ON		11100.	2007
		G 110 16	
	ly Price		 £206
SINK ON	Y		
Sink: Ku	ubus KB(	G 110 50	
Sink Or	ly Price	:	£343
SUGGEST	ED UPGR	ADES	ADD
WDU: T	urbo Plu	s TP-75	£312
Plumbi	ng Kit: S	iphon 2	 £27

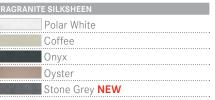
# **Kubus**

**Kubus** 

Kubus KBG 110 16 + KBG 110 34 Fragranite sinks & Mythos MTG Chrome tap Cabinet width of 600mm assumes bridge of 50mm.









DESIGNER PACK	
Sinks: Kubus KBG 110 16 + KBG 110 34	Ļ
Tap: Mythos MTG Chrome Onyx	
Designer Pack Price:	£855
SINK ONLY	
Sink: Kubus KBG 110 16	
Sink Only Price:	£206
SINK ONLY	
Sink: Kubus KBG 110 34	
Sink Only Price:	£303
SUGGESTED UPGRADES	ADD
WDU: Turbo Plus TP-75	£312
Plumbing Kit: Siphon 2	£27

# **Kubus**

Kubus KBG 160 Fragranite sink & Mythos MTX Chrome tap



FRAGRANITE SILKSHEEN	
Polar White	
Coffee	
Onyx	
Oyster	
Stone Grey	NEW



Upgrade to your ideal tap, full range from page 60

DESIGNER PACK	
Sink: Kubus KBG 160	
Tap: Mythos MTX Chrome	
Designer Pack Price:	£740
SINK ONLY	
Sink: Kubus KBG 160	
Sink Only Price:	£400
SUGGESTED UPGRADES	ADD
WDU: Turbo Plus TP-75	£312
Plumbing Kit: Siphon 2	£27

# **Kubus**

Kubus KBK 110 40 Ceramic sink & Mythos MTX Chrome tap







White

DESIGNER PACK	
Sink: Kubus KBK 110 40	
Tap: Mythos MTX Chrome	
Designer Pack Price:	£825
SINK ONLY	
Sink: Kubus KBK 110 40	
Sink Only Price:	£485
SUGGESTED UPGRADES	ADD
WDU: Turbo Plus TP-75	£312
Plumbing Kit: Siphon 1	£19

# **Kubus**

Kubus KBK 110 50 Ceramic sink & Mythos MTX Chrome tap

# New 🖬 🔝 🚺 🔄 🚳

CERAMIC White





Upgrade to your ideal tap, full range from page 60

DESIGNER PACK	
Sink: Kubus KBK 110 50	
Tap: Mythos MTX Chrome	
Designer Pack Price:	£885
SINK ONLY	
Sink: Kubus KBK 110 50	
Sink Only Price:	£545
SUGGESTED UPGRADES	ADD
WDU: Turbo Plus TP-75	£312
Plumbing Kit: Siphon 1	£19

# **Kubus**

Kubus KBK 160 Ceramic sink & Mythos MTX Chrome tap Included 11/2" non-sealable basket strainer waste in small bowl.





White

DESIGNER PACK	
Sink: Kubus KBK 160	
Tap: Mythos MTX Chrome	
Designer Pack Price:	£985
SINK ONLY	
Sink: Kubus KBK 160	
Sink Only Price:	£645
SUGGESTED UPGRADES	ADD
WDU: Turbo Plus TP-75	£312
Plumbing Kit: Siphon 2	£27

# Franke by Villeroy & Boch

Franke by V&B VBK 110 50 Ceramic sink & Eiger Chrome tap

This sink cannot be fitted with a reveal due to unglazed flange. VBK ceramic sink measurements may vary  $^{+}/_{-1\%}$  due to the firing process. We recommend that the sink should be used as a template in all cases.



# 

CERAMIC

White Black



Upgrade to your ideal tap, full range from page 60

DESIGNER PACK	
Sink: Franke by V&B VBK 110 5	50
Tap: Eiger Chrome	
Designer Pack Price:	(White) £636
Designer Pack Price:	(Black) £718
SINK ONLY	
Sink: Franke by V&B VBK 110 5	50
Sink Only Price:	(White) £434
Sink Only Price:	(Black) £516
SUGGESTED UPGRADES	ADD
WDU: Turbo Plus TP-75	£312
Plumbing Kit: Siphon 1	£19

# Franke by Villeroy & Boch

Franke by V&B VBK 110 21 + VBK 110 33 Ceramic sinks & Eiger Chrome tap

These sinks cannot be fitted with a reveal due to unglazed flange. Cabinet width of 900mm assumes 50mm bridge. VBK ceramic sink measurements may vary  $^+$ -1% due to the firing process. We recommend that the sink should be used as a template in all cases.



# 

CERAMIC





Upgrade to your ideal tap, full range from page 60

DESI	GN	ER	PA	СК

Sinks: Franke by V&B VBK 11	0 21 + VBK 110 33
Tap: Eiger Chrome	
Designer Pack Price:	(White) £885
Designer Pack Price:	(Black) £1066
SINK ONLY	
Sink: Franke by V&B VBK 11	0 21
Sink Only Price:	(White) £298
Sink Only Price:	(Black) £385
SINK ONLY	
Sink: Franke by V&B VBK 11	0 33
Sink Only Price:	(White) £385
Sink Only Price:	(Disale) C470
Sink Only Flice.	(Black) £479
Sink Only File.	(DIACK) £479
SUGGESTED UPGRADES	(DIACK) £479

Plumbing Kit: Siphon 2

£27

# Franke by Villeroy & Boch

Franke by V&B VBK 160 Ceramic sink & Eiger Chrome tap

This sink cannot be fitted with a reveal due to unglazed flange. VBK ceramic sink measurements may vary +/-1% due to the firing process. We recommend that the sink should be used as a template in all cases.

# FRANKE Villeroy & Boch

	Sink: Franke by V&B VBK 160
a cost £67	Sink Only Price:
mat 40 050.988	Sink Only Price:

SINK ONLY

SUGGESTED UPGRADES	ADD
WDU: Turbo Plus TP-75	£312
Plumbing Kit: Siphon 2	£27

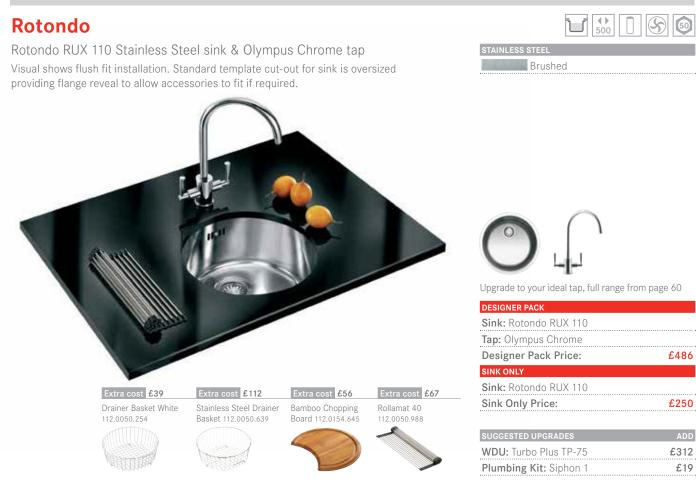
Upgrade to your ideal tap, full range from page 60

(White) £717

(Black) £812

(White) £515

(Black) £610





# 

CERAMIC

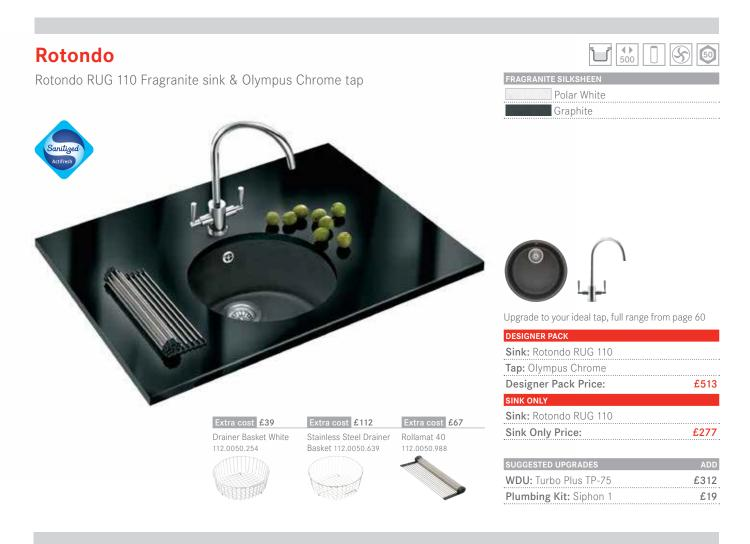
DESIGNER PACK

Tap: Eiger Chrome **Designer Pack Price:** 

**Designer Pack Price:** 

Sink: Franke by V&B VBK 160





# Rotondo

Rotondo RUK 110 Ceramic sink & Olympus Chrome tap Rotondo ceramic sink and drainer measurements may vary <sup>+</sup>/- 2% due to the firing process. We recommend that the sink and drainer should be used as a template in all cases.



CERAMIC

White





DESIGNER PACK	
Sinks: Rotondo RUK 110	
Tap: Olympus Chrome	
Designer Pack Price:	(White) £686
SINK ONLY	
Sink: Rotondo RUK 110	
Sink Only Price:	(White) £450
SUGGESTED UPGRADES	ADD
WDU: Turbo Plus TP-75	£312
Plumbing Kit: Siphon 1	£19





Omni Stainless Steel instant boiling water tap



# INSTANT BOILING WATER TAPS THE ULTIMATE KITCHEN COMPANION

With kitchen design playing a key role in home improvement, the future of the kitchen has arrived with the introduction of instant boiling water taps. Franke Boiling water taps offer hot, cold and instant 100°C boiling water to save time, energy and water in a single stylish, convenient and space-saving unit.

You can now cook vegetables, create pasta dishes, sterilise baby's bottles and make tea or coffee quicker than ever before with 100°C boiling water available instantly.


Most 'boiling' tap systems only produce less than 98°C so hot drinks don't taste as good as they should. The Franke instant boiling water taps deliver fully boiling 100°C water instantly for the perfect cuppa.

There are 2 ranges of instant boiling water systems, the Minerva 3-in-1 range and the Omni 4-in-1 range, which also provides filtered water.

	Finish	Functions	Filtered	100°C Boiling	Mains Cold	Mains Hot
OMNI 4-IN-1 and OMNI CLASSIC 4-IN-1	Hi-Shine Solid Stainless Steel	4	\$	\$	\$	✓
MINERVA HELIX and MONDIAL	Solid Stainless Steel	3	×	✓	✓	1
MINERVA ORIGINAL and IRENA	Chrome	3	X	✓	✓	~

# OMNI 4-IN-1 RANGE

New Omni 4-in-1 is the one tap that delivers not only hot and cold mains water but also cold and 100°C boiling filtered water. Omni delivers beautifully pure, fresh tasting water, so there's no need for expensive bottled water. Omni is easy to fit in new or existing kitchens, safe to use and ultra reliable with a 3-year warranty. Best of all, it's refreshingly affordable.



### 4-in-1 technology

Omni is the world's first mechanical 4-in-1 kitchen mixer tap, offering filtered boiling and filtered cold water, as well as the usual mains hot and cold.

### Minimal maintenance

Omni is a complete system, including tap, boiler and under sink filter. The filter provides high quality drinking water and also protects the boiler from limescale build-up. Each filter lasts around 6 - 9 months and replacing the filter is as easy as changing a lightbulb.

### True 100°C boiling water

Most 'boiling' tap systems only produce less than 98°C so hot drinks don't taste as good as they should. Omni delivers fully boiling 100°C water instantly for the perfect cuppa.

### Easy installation

Virtually no tools and minimal plumbing skills are required for installation.

### Safety assured

Omni is safer than a traditional kettle in so many ways; there are no cords which can be pulled to avoid any nasty accidents as on a kettle. The childproof push-to-activate lever helps to keep boiling water away from little hands. The lever is also spring loaded to switch off instantly if any splashes occur.

A child safety clip is provided for total protection from curious little hands or visitors to your home. All this and the patented chassis engineering means the tap is never too hot to the touch. It stays cool even when producing boiling water.

# A full 3-year guarantee for total reliability

A 3-year manufacturer's warranty covers the complete system for your total peace of mind.

# Exceptional aftercare


Our UK based advisors are always on hand to help. Filters tell you when they need replacing, and replacements are easy to order by phone or online.

# www.franke.co.uk/omni











# MINERVA 3-IN-1 RANGE

The Minerva 3-in-1 tap provides hot, cold and 100°C boiling water. The humble kitchen tap is transformed into a space-saving, time-saving helper with this boiling water tap and there are 4 stylish designs to choose from.

Safety is assured with a two-step safety handle, while fully insulated spout and handle ensures that they both stay cool to the touch. The Minerva system features a space-saving water tank that fits discreetly into your kitchen so that boiling water is always ready when you need it. Unlike a kettle, it only uses what is required, heating the water silently and delivering boiling water instantly.

Discreet and suitable for almost any kitchen, the horizontal heating tank sits neatly behind a standard 150mm cabinet plinth, freeing up much-needed cupboard space.

Those who have chosen Minerva in their kitchen have found it not only provides a stylish and functional addition to their home, but also a real talking point.








**Please note:** The Franke Minerva range of taps require a minimum water pressure of 1.5 bar hot and 1.5 bar cold to function correctly, please consult your plumber or installer before purchase.





# FRANKE **FILTERFLOW**



Franke launched the first fully integrated filter tap system over twenty years ago. Today, our stylish and superbly engineered FilterFlow range is still regarded as being the blueprint for multi-tasking kitchen taps. Having filtered water at your fingertips means no more cumbersome, expensive bottled water, and naturally, there is the peace of mind of knowing your family's drinking water is clean, refreshing and free of impurities.





# How do FilterFlow taps work?

Franke FilterFlow taps are connected to a compact filter system that is fitted below the sink. When you select the tap's third lever, cold water is diverted through the filter system. The system's filter cartridge removes contaminants before the freshly filtered water travels back through a dedicated waterway inside the tap's spout.

# The filtration process

FilterFlow filter cartridges provide a unique and highly effective two-stage filtration process. The cartridges feature an outer ceramic shell and an inner carbon core. The fine ceramic has the ability to trap even the most microscopic of impurities, down to submicron level. The activated carbon core is manufactured from solid carbon rod, and eliminates contaminants such as chlorine and heavy metals, as well as unpleasant odours.

### Which impurities does a FilterFlow tap remove?

Franke FilterFlow taps will remove a wide range of impurities, including chlorine and chloramine – which you can often smell in tap water – organic matter, chemical and pharmaceutical traces, metallics and sediment. Importantly, a FilterFlow tap also has the capacity to remove harmful, sickness inducing bacteria, if it is present.





What about the things that are good for you? The FilterFlow tap won't remove minerals and desirable elements such as calcium, magnesium and fluoride. These are dissolved in the water and no part of the filtration process removes these from the water. They remain intact – and help to ensure your water is as healthy as it is refreshing.





### **Technical essentials**

On average, a Franke FilterFlow tap will deliver around 2,500 litres of filtered water before its filter cartridge will need changing. And that couldn't be simpler. It's a 1-2-3 operation and as easy as changing a lightbulb.

**Please note:** Franke FilterFlow taps require a minimum water pressure of 1 bar (hot and cold). Be sure to ask a qualified installer to check your home's plumbing system and water pressure before purchase.

# FilterFlow Taps with Hand Sprays

These offer exactly the same filtration performance as the standard FilterFlow taps, but deliver extra versatility thanks to stand-alone hand spray. Hand sprays divert water from the mixed water, saving the lifespan of the filter. They are invaluable for spritzing garden-fresh vegetables, rinsing crockery before it goes into the dishwasher and for keeping your sink clean and in pristine condition.

# Perfectly co-ordinated, yet practical


FilterFlow hand sprays have been specially designed to complement the look and feel of our FilterFlow taps. With a hose length of 1 metre and an insulated handle, they are also safe and highly practical. Hot, cold or mixed flow of water can be diverted to the hand spray.



For more comprehensive information visit the FilterFlow section of our website at **franke.co.uk/filterflow** 











# SPECIALIST TAP RANGE

The Franke Specialist tap range is a technically and aesthetically advanced collection offering a wide choice of taps to suit every style of kitchen.

# Portfolio 55 Taps

Designed for a discerning clientele, this collection has styles and attributes to meet every taste. Franke is so confident of the quality and manufacture of these models, that we guarantee them for 5 years on the finish and 5 years on parts.

# Solid Stainless Steel Taps

Those desiring the ultimate in design and robust durability need to look no further than the Franke Solid Stainless Steel taps within the Portfolio 55 range. These taps will perfectly complement your stainless steel sink for a coordinated space.








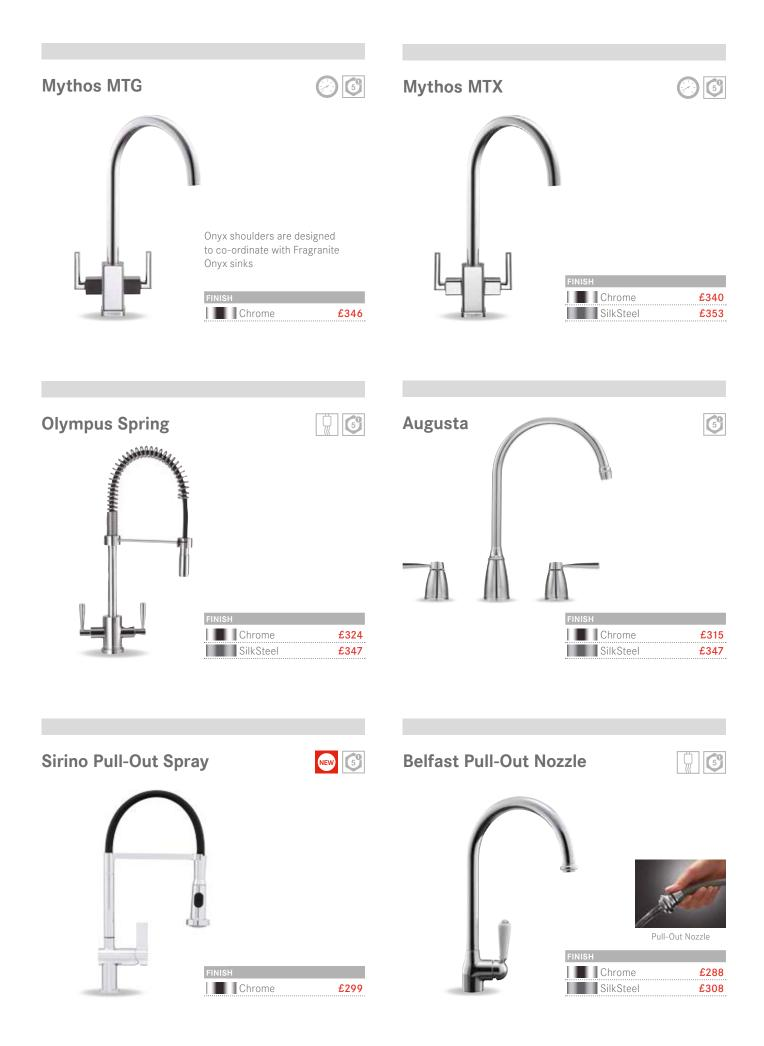
# Rolux Pull-Out Nozzle

# Arena Pull-Out Spray

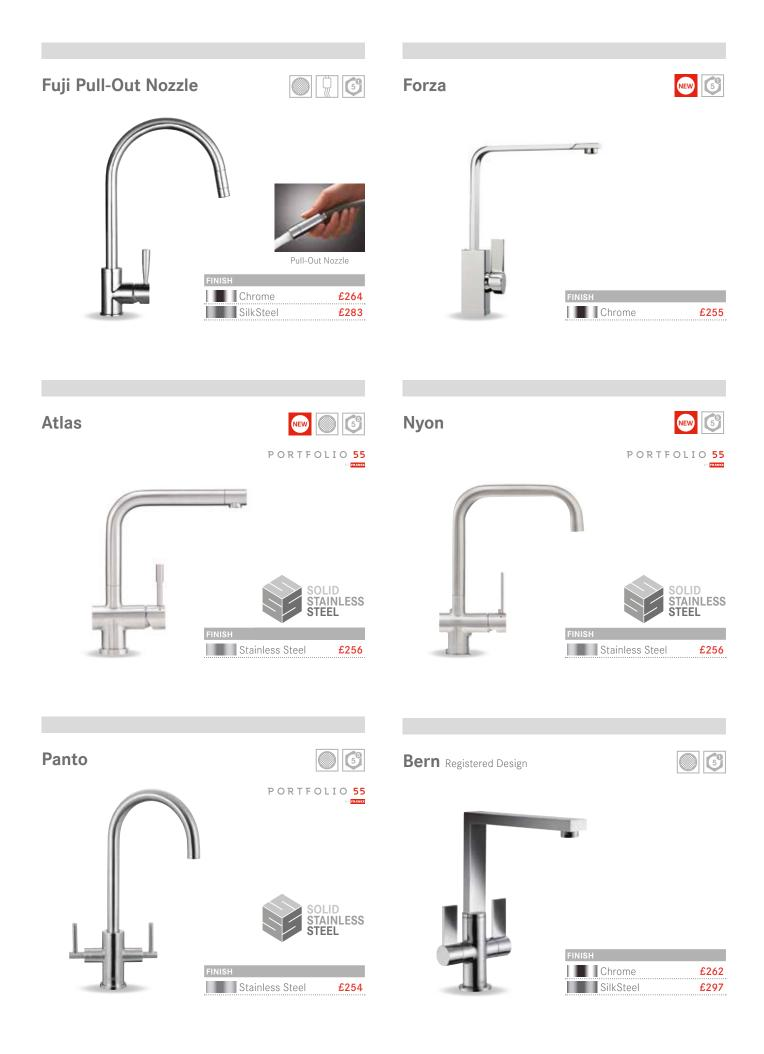
Swiss-Pro Pull-Out Spray CONTROL Sp

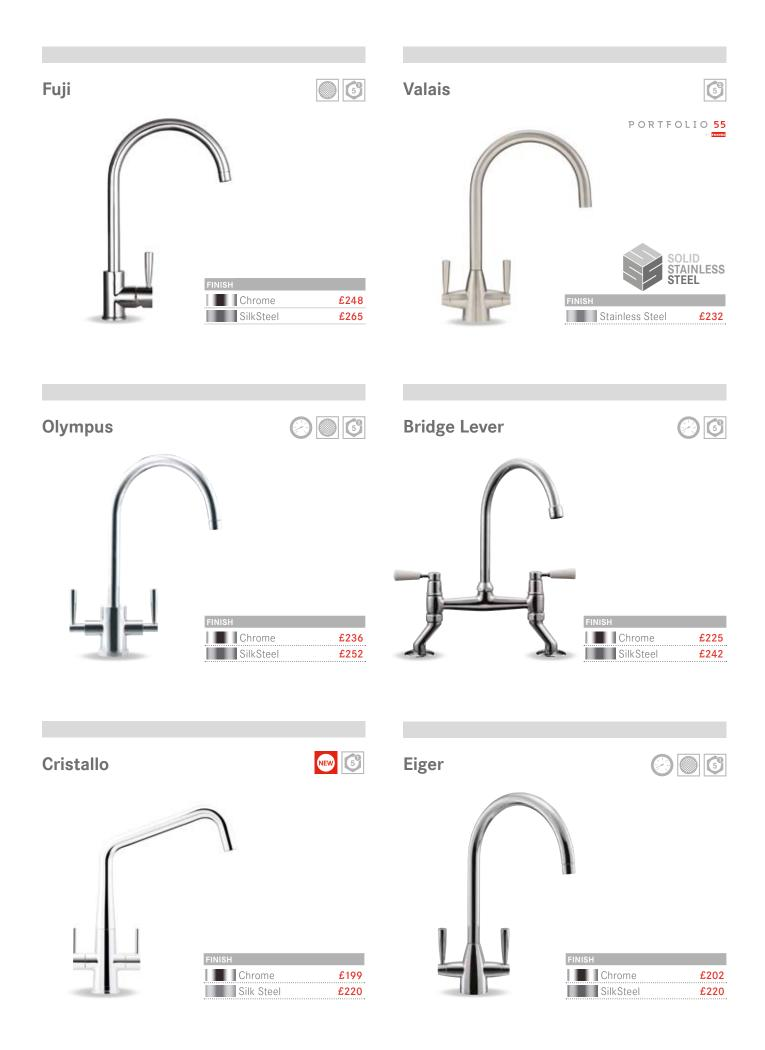














## **Tap Brace**



The tap brace is installed under the sink and connects the tap to the worktop for extra support. It has a variable collar to ensure it will fit any model of tap and can be used on any inset stainless steel sink.

# **Soap Dispenser**



The Franke Soap Dispenser provides a fast and easy to operate hand pump for all liquid soaps. It fits neatly and unobtrusively alongside sinks in the worktop, its design carefully chosen to complement the Specialist tap range.

	PRICE
Chrome 119.0049.852	£71
SilkSteel 119.0049.853	£78

76

133.0026.896





# KITCHEN SOLUTIONS

Franke innovation doesn't end with sinks and taps. We strive to make your life easier in every aspect of your kitchen with a range of convenient and practical kitchen solutions.

From dealing with unsightly household waste in a hygienic manner to effortlessly sorting waste for recycling, they are designed to save time and to incorporate kitchen essentials discreetly into kitchen units, so that you can maintain a clean, uncluttered kitchen.







# FRANKE WASTE SORTERS



# Fitting neatly into most standard cabinets Franke waste sorters feature separate plastic containers to sort domestic waste into different categories such as food, cans, plastic and paper. A lid closes over the bins to contain any odours. Franke Sorters are the convenient alternative to the conventional waste bin.

#### Soft-Close Drawer Systems

The Franke 350 Series Waste Sorters have been designed to be installed into modern soft-close drawer systems including Blum, Hettich and Grass. Sorter 350-50 and 350-60 models can only be used in conjunction with soft-close drawer systems i.e. not suitable for standard cabinets.

- Soft-close drawer system
- Accommodated in cabinet floor
- System lid with integrated charcoal filter





#### Standard Door Systems

The Franke 300 Series Sorter Systems are a useful addition to any kitchen with standard doors, fitting neatly into 450mm and 600mm kitchen base units. Each bin has a handle that can also be used to secure waste bags. The roll-out carrier is fully waterproof, simple to dismantle and easy to clean.

The Sorter Solo 50 and Solo 60 are mounted on a standard cabinet side wall to offer a convenient waste solution, featuring a system lid with integrated charcoal filter.

- Standard door system
- Mounted on standard cabinet side wall
- Soft-close mechanism

#### Sorter 300-45 Duo

Cabinet width 450mm 2 x 22L bins



PRICE		
£252	Sorter 300-45 Duo	
•••••••••••••••••••••••••••••••••••••••	•••••••••••••••••••••••••••••••••••••••	

#### Sorter 300-45 Trio

Cabinet width 450mm 1 x 22L bin and 2 x 10L bins



				FRICE
S	orter 300-45	1110		£263
•••••			 	 •••••


Sorter 300-60 Trio

1 x 22L bin and 2 x 10L bins

Cabinet width 600mm

#### Sorter 300-60 Duo

Cabinet width 600mm 2 x 22L bins



Sorter 300-60 Duo

Sorter Solo 50

Cabinet width 500mm

1 x 35L bin

Sorter Solo 50



PRICE


£103

Sorter Solo 60 Cabinet width 600mm

Sorter 300-60 Trio



	PRICE
Sorter Solo 60	£116



#### All prices are inclusive of VAT

PRICE

£273

NEW

# WASTE DISPOSAL UNITS

A choice of four waste disposal units designed to free the kitchen of unsightly and unhygienic organic household waste. Each unit is the essential add-on for ensuring that all Franke appliances and work surfaces remain looking immaculate.

Thanks to a permanent magnet motor, Franke Turbo Waste Disposal Units reach high speed in a split second, producing more torque per kilo than any other of its type. Whilst running water through the unit, food waste is instantly liquefied into fine particles that are easily flushed through the pipework system.





## Waste Disposal Unit **Turbo Plus TP-50**



 $\odot$ 

## Waste Disposal Unit WDU Turbo Plus TP-75



FEATURES	
Feed:	Continuous*
Motor Horsepower	: 1/2 HP
Motor Speed RPM:	2600
Motor Type: High To	orque Dual Magnetic
Air Switch:	Integral
Mounting System:	
Warranty:	8 Years
	PRICE
	£248



FEATURES	
Feed:	Continuous*
Motor Horsepower	: 3⁄4 HP
Motor Speed RPM:	
Motor Type: High To	orque Dual Magnetic
Air Switch:	Integral
Mounting System:	Professional 3-bolt
Warranty:	10 Years
	PRICE
	£312

10

10

## Waste Disposal Unit **Turbo Plus TP-125**

## Waste Disposal Unit **Turbo Plus TP-125B**



FEATURES	
Feed:	Continuous*
Motor Horsepower	: 1.25 HP
Motor Speed RPM:	2800
Motor Type: High To	orque Dual Magnetic
Air Switch:	Integral
Mounting System:	Professional 3-bolt
Warranty:	Lifetime
	PRICE
	£387



FEATURES	
Feed:	Batch**
Motor Horsepower:	1.25 HP
Motor Speed RPM:	2800
Motor Type: High Torque [	Dual Magnetic
Air Switch:	N/A
Mounting System:	EZ Mount
Warranty:	10 Years
	PRICE
	£348



#### Extended flange

An extended flange is available from service agents at extra cost if required when fitting to ceramic sinks.

	PRICE
133.0287.905	£33
•••••••••••••••••••••••••••••••••••••••	



#### Waste Bin

The Franke Waste Bin is an inset stainless steel system with a standard 12 litre polyethylene container. This clever feature fits flush with the worktop, allowing you to scoop in waste with ease. Replace the cover and the unit is concealed with odours safely sealed inside.

	PRICE
134.0035.042	£237

\*Continuous Feed models are operated by an Air Switch (or alternative) and waste food is fed through the open neck of the unit. \*\*Batch Feed model is activated by loading the chamber and rotating the WDU plug. Batch Feed model not compatible with ceramic sinks. In both cases, a continuous supply of water is necessary whilst the WDU is in use. Member of REPIC for WEEE Regulations. EEE producer Registration number - WEE/DG0059TT. When fitting a WDU to a single bowl model sink, it may be necessary to purchase an adaptor from the sink overflow, available from our service agents.





# CHOOSING YOUR FRANKE HOOD

The kitchen hood is not simply a functional item to remove steam and odours. The right choice can enhance the whole look of a kitchen, providing a dramatic design statement or an understated complement to the overall aesthetic. As you'd expect from a Franke product, every hood in our range achieves the very highest standard of quality and technical excellence, combined with exceptional attention to detail and finish. The range offers a true diversity of options; from ceiling, downdraft and wall mounted installation to designs particularly suited for use with an island unit. Powerful, quiet and modern in styling, they provide the optimum environment to create exceptional cooking.

Apart from the different style options, the main factor determining choice of hood is the size of the kitchen. The hood must be powerful enough to change the air in the room 10 times an hour, when in operation.

# INSTALLATION TYPES



#### **Ceiling Hoods**

As the name suggests, the hood is installed directly into the ceiling and represents an understated choice, which can lend a more open feel to a kitchen.



#### Island Hoods

In larger kitchens boasting an island cooking area, an island hood is the perfect complement to create a focal point to the space.



#### Wall Mounted Hoods

Venting directly out of the wall, or set to recirculating mode, wall mounted hoods offer a wide range of styles to suit your individual kitchen, each with innovative features and a premium finish.



#### Downdraft Hood

For those wishing to make a real design statement, or just looking for something a little different, look no further than a downdraft hood. Featuring cutting-edge technology, the hood subtly retracts directly into the kitchen worktop at the touch of a button.

#### **Optimum Rate of Airflow**

To decide which hood to choose, first calculate the volume of the room. This figure can be arrived at by multiplying room length x width x height. So a kitchen that is  $4 \times 4 \times 2.5$  metres has a volume of  $40m^3$ . (see diagram).

This room volume figure is then further multiplied by 10 to obtain the optimum rate of airflow for that room, based on the need to change the air ten times an hour. So our kitchen of  $40m^3 \times 10 = 400$  – meaning it would require an extraction rate of  $400m^3/h$  for efficient ventilation of the room. For optimum extraction capability ensure that the hood width is equivalent or greater than the width of your hob.



Typical kitchen volume example: X = 4m Y = 4m Z = 2.5m

# HOODS FEATURES AND BENEFITS IN DETAIL

Each hood in the Franke range has a unique set of features designed to make your life easier and make the cooking experience more enjoyable. Here you can discover which hood is just right for you.



To assist in your choice of Franke hood we have used symbols as a guide to the relative noise level you may expect in a typical sized kitchen, where an optimum noise level of 55 decibels is ideal.

Effective sound insulation is important in ensuring a calm, welcoming kitchen environment. Whether it's sound dampening comfort panels in perimetric units or the silent kit cushions inside the central unit of other extractors, you can be sure of unrivalled noise reduction performance in all Franke hoods.

-	+++		$\square$		-			-		_	-	$\vdash$	_		-	•
	35 dBA		45 c				l dBA						75			
A	slight wi	nd	Libr	ary		Idea	llevel		С	)ffice	e	Pe	ople	cha	ttin	g



#### Washable Filters

All of the filters in Franke hoods are washable which extends their life-span and preserves their efficiency. The filters can be conveniently removed and require no special cleaning products to get them back to pristine condition. Just put them in the dishwasher.

#### Filtering Function

Where a Franke hood is installed in an environment where no external flue is available, fumes can be managed by recycling the air going into the unit. These models utilise the latest charcoal filters to trap undesired odours.

#### **Control Types**

Franke hoods offer a variety of technologically advanced control systems that combine ease of use with striking aesthetics. The various units possess either functional push button, electronic, or the sleek look of a touch control system. Even a remote control is an option on some models.



Ghost controls

# Extraction Speed Settings 3 4 3: 4

All Franke hoods come fully equipped with a variety of speed settings, ranging from 3 to 8 speeds. Some units also include an intense setting, for short, powerful bursts to remove unpleasant odours as quickly as possible.



Utilising the latest in digital technology, Franke offer simple and versatile controls for the hood. Attractively illuminated digital displays are features of some of the more advanced electronic and touch controlled units.



Whether it's the excellent Brushless (BL), the high performance ENERGY or the unbeatable quiet and efficient PRO+ Motor and Radical motors you can always expect quality, reliability and superb power from your Franke hood.

# Continuous 24 hour Ventilation 24

Keep your kitchen feeling fresh and clear of unwanted odours with the 24 hour ventilation function which provides a constant flow of clean air running through the room at various intervals.

# Anti-condensation technology

Revolutionary heated glass designed to prevent condensation water droplets from beneath the hood whilst cooking.

# Greenline technology

Equipped with a brushless motor and LED lamps allowing up to 85% of energy saving versus a standard motor.

#### Perimetric Extraction



Perimeter method extraction offers superior levels of efficiency, with air flowing around the edges of the hood panels. Based on the principles of the Venturi effect, air accelerates as it passes through the constricted space, then decreases immediately as it enters the hood, providing terrific extraction without requiring added pressure.

## Automatic Cut Off Timer (

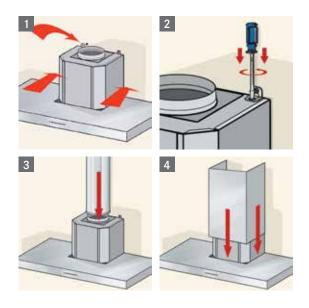
Large, modern kitchens combined with the reduced noise of Franke hoods make it easy to forget that the hood is running. To put your mind at rest, we equip our products with an automatic cut off timer. This feature is also extremely useful for those who wish to leave the extractor running for a short while after leaving the kitchen to remove any lingering smells.

# Charcoal Filters (A)

С

Required on all recycling hood units, charcoal filters are used to catch unwanted odours and are supplied in either circular or square format, depending on the model. Please check models for configuration.

FILTER	FUN No.	PRICE (INC.VAT)
Filter A	112.0016.755	£20
Filter B	112.0016.756	£20
Filter C	112.0056.032	£20
Filter D	112.0017.738	£20
Filter E	112.0262.703	£180
Filter F	112.0339.360	£83



Easy-Fit System

With the innovative easy-fit system, installing a hood becomes a simple task. The hood slides right into the centrally mounted core, giving superb accessibility for maintenance, plus the ability to clean quickly and easily without the need for technical assistance.



Reduced hood light intensity at the touch of a button, giving a more subdued ambient light in the kitchen area. Thanks to its low level of energy consumption, the comfort light can be left on for long periods of time.

#### F Filter Saturation Indicator

Ensuring that a Franke hood is always operating at its optimum performance level is simple with a function that indicates when the filters require maintenance. The metal filters on Franke hoods can be easily cleaned in a dishwasher, whilst the indicator also notifies when to replace charcoal filters when fitted.



Some Franke hoods offer the option of remote control operation, for the ultimate in technological luxury in the kitchen.



£45 (Inc. VAT) 112.0174.991 Requires 2 x AAA Batteries (not included).



# THE CEILING HOOD RANGE

Increasingly the kitchen is becoming the centre piece of the home, so more and more the need for efficient extraction is becoming a prime requirement.

Galaxy Hoods are unobtrusive and efficiently provide all the extraction capabilities required. Two models are available to suit most requirements and typical examples of installation are provided on page 95.

All ceiling models are supplied with a remote control.

# 





WM = Without Motor (Separate remote motor) Price shown is inclusive of separate motor and frame. The motor is provided separately and must be installed at a distance between 3 and 6 metres from the hood.

GALAXY CEILING (without motor)	
Model: FGA 1000 FX WM EU16	110.0355.704
Width: 100cm	
Price:	£1419

# **Galaxy Ceiling**





#### Integrated motor. Minimum 300mm gap above ceiling is required.

GALAXY CEILING	
Model: FGA 1000 FX EU16	110.0355.703
Width: 100cm	
Price:	£1579

# **Maris Built Under**





White glass base. 2 Linear LED Lights Plug and play easy installation. Recirculatary mode only.

MARIS BUILT UNDER CEILING HOOD	
Model: FCBU 1204 C WH	110.0338.390
Width: 120cm	
Price:	£1499



# THE ISLAND HOODS RANGE

An island hood makes a statement. The perfect complement to an island unit hob, it is a design feature that becomes a kitchen focus. Installed from the ceiling, island hoods look great from all aspects. The Franke range includes the cylindrical Tube Island and the geometric Glass Linear Island models, both of which have a host of features and offer excellent extraction performance, as you would expect from a Franke product. The new Maris T-Shape Island hood is a Greenline Model (A energy rating) and incorporates innovative anti-condensation technology.

# **Tube Island**



TUBE ISLAND	
Model: FTU 3807   XS 77H	110.0361.040
Width: ø37cm	
Price:	£799
Glass Kit	112.0016.761
Width: 90cm	
Price:	£259

# **Glass Linear Island**





GLASS LINEAR ISLAND	
Model: FGL 915   XS	110.0152.543
Width: 90cm	
Price:	£690

# Maris T-Shape Island

Anti-condensation model



# 

MARIS T-SHAPE ISLAND	
Model: FGB 906 IS AC	110.0338.388
Width: 90cm	
Price:	£1499



# **DOWNDRAFT HOOD**


For those who want the ultimate in minimalist design the Franke Downdraft hood is the perfect option. The hood is positioned behind the hob and rises from the worktop at the touch of a button. The downdraft hood is an extremely attractive feature in any kitchen yet allows for an unobtrusive, subtle kitchen style. The motor for the Downdraft hood is situated in the cabinet underneath the hob which can be vented through an external wall, or set-up in re-circulatory mode.

# Downdraft





DOWNDRAFT	
Model: FDW 908 IB XS	110.0365.588
Width: 88cm	
Price:	£1576





When your kitchen layout requires a wall mounted hood our most extensive range of styles and features are available to you. All of our wall mounted hoods can be installed to vent out through an external wall or alternatively installed to work in recirculating mode filtering the air and returning it back into the kitchen.

For complete synergy in your kitchen design, consider the new ultra-modern Sinos hood which perfectly complements the Sinos sink and tap.



SINOS BLACK	
Model: FSN 908 BK A-CH	110.0310.268
Width: 90cm	
Price:	£999
SINOS WHITE	
Model: FSN 908 WH A-CH	110.0310.270
Width: 90cm	
Price:	£999

#### All prices are inclusive of VAT



# Maris T-Shape Wall

Anti-condensation model





MARIS T-SHAPE WALL	
Model: FGB 906 W AC	110.0338.359
Width: 90cm	
Price:	£1299





Greenline Technology: up to 85% energy saving versus a standard motor.

# 

MARIS PLUS 60	
Model: FMPL 606 BK B	110.0338.340
Width: 60cm	
Price:	£699
MARIS PLUS 80	
Model: FMPL 806 BK B	110.0338.355
Width: 80cm	
Price:	£749
MARIS PLUS 90	
Model: FMPL 906 BK B	110.0338.357
Width: 90cm	
Price:	£789
Chimney Kit: (for ducted installation)	112.0197.447
Price:	£79

# **Tube Wall**

# 



TUBE WALL	
Model: FTU 3807 W XS 70H	110.0361.048
Width: ø37cm	
Price:	£489
GLASS KIT	
	112.0016.760
Width: 90cm	
Price:	£249
•••••••••••••••••••••••••••••••••••••••	

# **Decorative Format**



|--|--|

DECORATIVE FORMAT	
Model: FDF 12274 XS-CH	110.0277.726
Width: 120cm	
Price:	£599



GLASS CURVED 60	
Model: FGC 615 XS	110.0152.529
Width: 60cm	
Price:	£273
GLASS CURVED 90	
Model: FGC 906 XS-CH	110.0016.634
Width: 90cm	
Price:	£366

# **Glass Curved**



# **Glass Linear**



110.0152.537
£238
110.0152.538
£273

# GALAXY CEILING HOODS INSTALLATION SUGGESTIONS FOR REMOTE MOTOR<sup>-</sup>

The motor can be fitted remotely in a number of different options, some of which are shown below.

# Example 1 Offset motor exit by the wall. This example is for when the motor is situated away from the exterior wall. Minimum height 400mm.

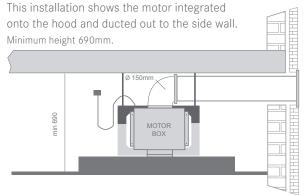
Ø 150mm

MOTOR

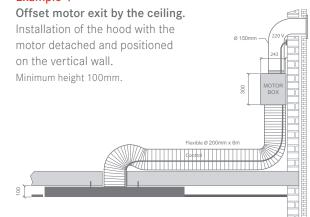
BO)

#### Example 2

Integrated motor exit by the wall.



#### Example 4



#### Example 5

Example 3

by the ceiling.

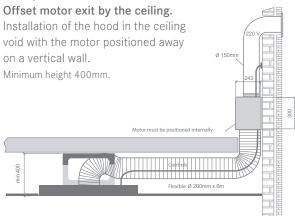
Integrated motor exit

This is an example of the hood

ducting into the roof void.

Minimum height 475mm.

min 475





# TECHNICAL SPECIFICATIONS

A comprehensive overview of all products in the Franke Specialist range, incorporating dimensions, formats and available finishes.

97-102 Sink specifications103-105 Tap specifications106-111 Hood specifications112-113 Kitchen Solutions

		Dimensions (mm)					tallat	ion					
Stainless St	eel Inset Sinks	Cabinet Size	Overall Size	Bowl Size(s)	Cut out Size	Inset		Belfast	Plumbing Kit		& Colour options	FUN Number	Sink only Price
Ariane ARX 670	00	1000	1000 x 510	350 x 435 x 175 170 x 320 x 120 350 x 435 x 175	984 x 494 cr=20				S3		Silk	101.0151.685	£614
Centinox CEX 210		600	555 x 465	500 x 410 x 200	537 x 447 cr=20	-			S1		Silk	127.0273.348	£647
Compact Plus CPX P 610	٢	450	400 x 480	340 x 420 x 175	384 x 464 cr=20				S1		Silk	101.0018.203	£220
Compact Plus CPX P 611 780	$(\cdot)$	450	780 x 500	340 x 420 x 175	764 x 484 cr=20				S1		Silk	LHD 101.0182.232 RHD 101.0182.233	£326
Compact Plus CPX P 611 965		450	965 x 500	340 x 420 x 175	949 x 484 cr=20	-			S1	<u></u>	Silk	LHD 101.0182.322 RHD 101.0182.324	£358
Compact Plus CRX P 651		600	965 x 500	340 x 420 x 175 165 x 300 x 130	949 x 484 cr=20	-			S2		Silk	REV 101.0049.180	£386
Compact Plus CPX P 652		600	1325 x 500	340 x 420 x 175 165 x 300 x 130	1309 x 484 cr=20	-			S2		Silk	LHSB 101.0182.240	£608
Hydros HDX 614		450	860 x 510	340 x 435 x 175	844 x 494 cr=20				S1		Silk	LHD 101.0314.563 RHD 101.0314.567	£421
<mark>Hydros</mark> HDX 654		600	965 x 510	340 x 435 x 175 155 x 340 x 120	949 x 494 cr=20	-			S2	81	Silk	LHD 101.0314.562 RHD 101.0314.564	£481
Largo LAX 211 W 36		600	1000 x 520	360 x 390 x 175	987 x 507 cr=10-20	-			S2	<u>11.</u>	Silk	LHD 127.0315.073 RHD 127.0315.075	£791
Largo Butler		300	220 x 470	137 x 220 x 211 149 x 101 x 230	204 x 454 cr=0-20				S1		Silk	134.0299.003	£294
Laser LSX 611	0	500	895 x 510	390 x 445 x 175	882 x 497 cr=10 Utilise template	-			S1		Silk	LHD 101.0066.683 RHD 101.0066.686	£327
<mark>Laser</mark> LSX 651	0	600	990 x 500	350 x 435 x 175 160 x 300 x 120	977 x 487 cr=10 Utilise template				S2		Silk	LHD 101.0066.688 RHD 101.0066.690	£423
<mark>Midas</mark> MTX 610-55	0	600	600 x 510	550 x 400 x 190	587 x 497 x cr=10				S1	11.1.	Silk	101.0364.678	£478
<mark>Midas</mark> MTX 660 34-16		600	600 x 510	340 x 400 x 175 160 x 400 x 130	587 x 497 x cr=10				S2	Ri.	Silk	RHSB 101.0364.680	£537

		Dimensions (mm)				In	stalla	tion				
		Cabinet Size	Overall Size	Bowl Size(s)	Cut out Size	Inset		Belfast	Plumbing Kit	Finish & Colour options	FUN Number	Sink only Price
Mythos Slim-Top MMX 211	0	500	1000 x 520	450 x 400 x 175	991 x 511 cr=10				S1	Silk	LHD 127.0364.670 RHD 127.0364.671	£610
Mythos Slim-Top MMX 251	00	600	1000 x 520	340 x 400 x 175 160 x 400 x 130	991 x 511 cr=10				S2	Silk	LHD 127.0364.673 RHD 127.0364.674	£711
Mythos Slim-Top MMX 261	00	600	1000 x 520	340 x 400 x 175 160 x 400 x 130	991 x 511 cr=10	-			S2	Silk	LHD 127.0364.675 RHD 127.0364.676	£711
Planar Slim-Top PPX 211	0	600	1000 x 510	470 x 410 x 200	980 x 492 cr=20				S1	Silk	LHD 127.0203.465 RHD 127.0203.464	£690
Planar Slim-Top PPX 251	00	600	1000 x 510	340 x 410 x 200 160 x 410 x 155	980 x 492 cr=20	-			S2	Silk	LHD 127.0203.468 RHD 127.0203.467	£828
<mark>Rondo</mark> RNX 610	•	500	Ø339	Ø339 x 150 depth	Ø324				S1	Brushed	113.0159.657	£180
Rotondo RBX 610	0	500	Ø440	Ø395 x 170 depth	Ø425	-			S1	Brushed	101.0033.751	£247
<mark>Rotondo</mark> RBX 604 Drainer	$\bigcirc$	500	Ø440	Ø395 x 35 depth	Ø425				S1	Polished	101.0050.182	£167
<mark>Sinos</mark> SNX 211	•	400	780 x 510	360 x 390 x 175	767 x 497 cr=64	-			<b>S</b> 1	Silk	LHD 127.0364.681 RHD 127.0364.683	£475
<mark>Sinos</mark> SNX 251	00	600	965 x 510	360 x 390 x 175 160 x 390 x 120	952 x 497 cr=64				S2	Silk	LHD 127.0364.684 RHD 127.0364.688	£581
<mark>Sinos</mark> SNX 261	<b>e</b> 9	600	965 x 510	360 x 390 x 175 160 x 390 x 120	952 x 497 cr=64	-			S2	Silk	LHD 127.0364.712 RHD 127.0364.713	£581
<mark>Studio</mark> STX 621-E		900 x 900 corner	830 x 830	340 x 400 x 200 300 x 340 x 190	Utilise template				S2	Silk	LHD 101.0001.045 RHD 101.0001.044	£401
<mark>Utility 50</mark> UTX 610		600	500 x 450	450 x 400 x 240	460 x 410 cr=50				S1	Brushed	113.0159.658	£256

#### Glass Inset Sinks

Kubus KBV 611	0	500	1000 x 530	450 x 400 x 180	980 x 510 cr=10		S	Black	LHD 101.0052.390 RHD 101.0052.393	£662
<mark>Kubus</mark> KBV 651	0.0	600	1000 x 530	340 x 400 x 175 160 x 400 x 130	980 x 510 cr=10	-	s	Black	LHD 101.0052.397 RHD 101.0052.398	£834

				Dimensions (mm)		Ins	talla	tion				
Fragranite In	set Sinks	Cabinet Size	Overall Size	Bowl Size(s)	Cut out Size	Inset			Plumbing Kit	Finish & Colour options	FUN Number	Sink only Price
										Polar White	LHD 114.0045.906 RHD 114.0046.305	£450
										Coffee	LHD 114.0153.473 RHD 114.0153.475	£450
Mythos MTG 611	۲	600	1000 x 515	500 x 390 x 200	984 x 499 cr=10				<b>S</b> 1	Onyx	LHD 114.0153.448 RHD 114.0153.471	£450
	4									Stone Grey		£450
										Oyster	LHD 114.0312.699 RHD 114.0312.700	£450
										Polar White	LHD 114.0046.313 RHD 114.0046.314	£466
										Coffee	LHD 114.0153.482 RHD 114.0153.483	£466
Mythos MTG 651-100	• •	600	1000 x 515	360 x 390 x 200 160 x 390 x 140	984 x 499 cr=10				<b>S</b> 1	Onyx	LHD 114.0153.479 RHD 114.0153.480	£466
				100 x 07 0 x 110						Stone Grey		£466
										Oyster	LHD 114.0312.701 RHD 114.0312.702	£466
										Onyx	LHD 114.0260.696 RHD 114.0260.698	£514
Mythos Fusion MTF 611		600	1000 x 515	500 x 390 x 200	984 x 499 cr=10				<b>S</b> 1			
Mythos Fusion MTF 651-100		600	1000 x 515	360 x 390 x 200 160 x 390 x 140	984 x 499 cr=10	-			S2	Onyx	LHD 114.0260.722 RHD 114.0260.723	£534
										Polar White	REV 114.0251.255	£409
										Coffee	REV 114.0251.252	£409
Pebel PBG 611-970		600	970 x 500	450 x 425 x 200	950 x 480 cr=80				<b>S</b> 1	Onyx	REV 114.0251.254	£409
100 011-970										Stone Grey		£409
										Oyster	REV 114.0312.751	£409
										Polar White	REV 114.0251.262	£424
										Coffee	REV 114.0251.260	£424
Pebel PBG 651		600	970 x 500	340 x 425 x 200 160 x 285 x 130	950 x 480 cr=80				<b>S</b> 1	Onyx	REV 114.0251.261	£424
										Stone Grey		£424
										Oyster	REV 114.0312.752	£424
										Polar White	114.0067.747	£277
Rotondo RBG 610		500	Ø444	Ø400 x 185 depth	Ø430				S1			

#### **Ceramic Inset Sinks**

<mark>Aspen</mark> ANK 611	•	600	1000 x 510	430 x 410 x 182 Ext. bowl depth: 220	N/A		<b>S</b> 1	w	/hite	124.0318.857	£474
<mark>Belfast</mark> VBK 710	0	600	600 x 500	565 x 430 x 180 Ext. bowl depth: 200	N/A		<b>S</b> 1	w	/hite	130.0049.875	£419
Belfast VBK 720	0 0	800	800 x 500	370 × 465 × 200 370 × 465 × 200	N/A		S2	w	/hite	130.0049.876	£586
Mythos				Ext. bowl depth: 220					Inite	LHD 124.0050.117 RHD 124.0050.118 LHD 124.0050.119	£576
MTK 611	0	600	1000 x 510	505 x 350 x 200	970 x 480 cr=20		S1	BI	lack	RHD 124.0050.119 RHD 124.0050.120	£652

				Dimensions (mm)		Installation						
		Cabinet Size	Overall Size	Bowl Size(s)	Cut out Size			Belfast	Plumbing Kit	Finish & Colour options	FUN Number	Sink only Price
	100 C									White	LHD 124.0050.121 RHD 124.0050.122	£656
Mythos MTK 651	0 0	600	1000 x 510	300 x 350 x 200 175 x 350 x 155	970 x 480 cr=20				S2	Black	LHD 124.0050.123 RHD 124.0050.124	£740
										White	LHD 124.0049.872 RHD 124.0049.873	£634
V&B VBK 651	- o	600	1000 x 510	345 x 400 x 170 140 x 250 x 110	970 x 470 cr=20				S2			

#### Stainless Steel Undermount Sinks

Centinox CMX 110 17	105	400	170 x 410 x 130	Utilise template	-	S1		Silk	112.0360.016	£287
Centinox CMX 110 34	ж)	450	340 x 410 x 175	Utilise template	-	S1	1111	Silk	122.0360.018	£318
Centinox CMX 110 50	8	600	500 x 410 x 175	Utilise template	-	S1		Silk	122.0360.019	£390
Centinox CMX 160 34-17	0	600	340 x 410 x 175 170 x 410 x 130	Utilise template		S2	<u></u>	Silk	RHSB 122.0360.020	£514
Hydros Undermount HDX 160 34-15		600	340 x 435 x 175 155 x 340 x 120	Utilise template	-	S2		Silk	LHSB 122.0319.755 RHSB 122.0319.758	£421
<mark>Kubus</mark> KBX 104 45 Drainer		500	450 x 400 x 25	Utilise template		S1	<u></u>	Silk	112.0167.966	£261
<mark>Kubus</mark> KBX 110 16	a.	300	160 x 340 x 130	Utilise template	-	S1		Silk	112.0043.864	£261
<mark>Kubus</mark> KBX 110 20	α	300	200 x 400 x 150	Utilise template	-	S1	<u> </u>	Silk	112.0043.874	£277
<mark>Kubus</mark> KBX 110 34	0	500	340 x 400 x 175	Utilise template	-	S1		Silk	122.0036.607	£278
<mark>Kubus</mark> KBX 110 45	0	600	450 x 400 x 180	Utilise template	-	S1		Silk	122.0036.608	£326
<mark>Kubus</mark> KBX 110 55	ō	600	550 x 400 x 190	Utilise template	-	<b>S</b> 1	ing and	Silk	122.0036.609	£392
<mark>Kubus</mark> KBX 110 70	ō	800	700 x 400 x 230	Utilise template	-	<b>S</b> 1		Silk	122.0433.267	£440
<mark>Kubus</mark> KBX 160 34-16	0	600	340 x 400 x 175 160 x 340 x 130	Utilise template		S2	in the second	Silk	LHSB 122.0033.122 RHSB 122.0033.137	£457

				Dimensions (mm)		Ins	tallat	ion					
		Cabinet Size	Overall Size	Bowl Size(s)	Cut out Size		Undermount	Belfast	Plumbing Kit	Finish	& Colour options	FUN Number	Sink only Price
<mark>Kubus</mark> KBX 160 45-20	0 0	800		450 x 400 x 180 200 x 400 x 150	Utilise template		-		S2		Silk	LHSB 122.0033.140 RHSB 122.0033.141	£490
<mark>Kubus</mark> KBX 160 55-20	9 0	900		550 x 400 x 180 200 x 400 x 150	Utilise template				S2		Silk	LHSB 122.0176.486 RHSB 122.0176.488	£519
<mark>Kubus</mark> KBX 120 34-34	0 0	900		340 x 400 x 175 340 x 400 x 175	Utilise template				S2		Silk	122.0061.524	£532
Largo LAX 110 45	0	500		445 x 390 x 175	Utilise template				S1	1111	Silk	122.0066.736	£238
Largo LAX 110 50	8	600		500 x 350 x 180	Utilise template				<b>S</b> 1		Silk	122.0181.453	£303
Largo LAX 110 50-41	0	600		500 x 410 x 175	Utilise template		-		<b>S</b> 1		Silk	122.0250.208	£316
Largo LAX 120 36-36	00	900		360 x 390 x 175 360 x 390 x 175	Utilise template				S2		Silk	122.0156.181	£487
Largo LAX 160 36-16	00	600		360 x 390 x 175 160 x 390 x 120	Utilise template				S2		Silk	LHSB 122.0156.345 RHSB 122.0156.346	£484
Largo LAX 120 45-30	00	900		445 x 390 x 175 300 x 340 x 160	Utilise template		-		S2	11.11	Silk	RHSB 122.0156.343	£470
<mark>Peak</mark> PKX 110 18		300		180 x 420 x 180	Utilise template				S1		Silk	122.0155.580	£362
<mark>Peak</mark> PKX 110 34	63	500		340 x 420 x 180	Utilise template				<b>S</b> 1		Silk	122.0155.596	£395
<mark>Peak</mark> PKX 110 45	0	600		450 x 420 x 180	Utilise template				<b>S</b> 1		Silk	122.0155.597	£417
<mark>Peak</mark> PKX 110 55		600		550 x 420 x 180	Utilise template		-		<b>S</b> 1		Silk	122.0155.599	£448
<mark>Peak</mark> PKX 110 70	۵	800		700 x 420 x 180	Utilise template				<b>S</b> 1		Silk	122.0155.598	£508
<mark>Peak</mark> PKX 160 34-18		600		340 x 420 x 180 180 x 420 x 180	Utilise template		-		S2		Silk	LHSB 122.0156.173 RHSB 122.0156.176	£720
Rotondo RUX 110	0	500		Ø395 x 170	Utilise template				S1		Silk	127.0050.183	£250

			Dimensions (mm)		Ins	tallati	ion				
Fragranite Undermount	Cabinet Size	Overall Size	Bowl Size(s)	Cut out Size	Inset	Undermount	Belfast	Plumbing Kit	Finish & Colour options	FUN Number	Sink only Price
									Polar White	125.0046.869	£206
									Onyx	125.0153.530	£206
KBG 110 16	300		160 x 400 x 130	Utilise template				<b>S</b> 1	Coffee	125.0153.538	£206
									Oyster	125.0312.753	£206
									Stone Grey		£206
									Polar White	125.0046.871	£303
									Onyx	125.0153.567	£303
Kubus KBG 110 34	400		340 x 400 x 210	Utilise template				<b>S</b> 1	Coffee	125.0153.575	£303
									Oyster	125.0312.757	£303
									Stone Grey		£303
									Polar White	125.0046.874	£343
									Onyx	125.0153.594	£343
Kubus KBG 110 50	600		500 x 400 x 210	Utilise template				<b>S</b> 1	Coffee	125.0153.599	£343
									Oyster	125.0312.758	£343
									Stone Grey		£343
									Polar White	RHSB 125.0046.877	£400
10701-00									Onyx	RHSB 125.0153.622	£400
Kubus O O KBG 160	600		340 x 400 x 210 160 x 400 x 130	Utilise template				S2	Coffee	RHSB 125.0153.630	£400
									Oyster	RHSB 125.0312.759	£400
									Stone Grey		£400
Rotondo									Polar White	125.0046.890	£277
RUG 110	500		Ø400 x 185	Utilise template				S1	Graphite	125.0046.888	£277

#### Ceramic Undermount Sinks

<mark>Kubus</mark> KBK 110 40	0	500	405 x 385 x 175	Utilise template	-	S1	White	126.0330.592	£485
<mark>Kubus</mark> KBK 110 50	0	600	505 x 385 x 185	Utilise template	-	S1	White	126.0330.603	£545
<mark>Kubus</mark> KBK 160	0 0	600	375 x 385 x 185 115 x 385 x 115	Utilise template	-	S2	White	126.0330.614	£645
Rotondo RUK 110	Ó	500	Ø400 x 180	Utilise template	-	S1	White	126.0396.079	£450
<mark>V&amp;B</mark> VBK 160	•	600	343 x 390 x 173 136 x 272 x 103	Utilise template	-	S2	White Black	LHSB 126.0050.115 LHSB 126.0066.532	
<mark>V&amp;B</mark> VBK 110 21	۲	400	210 x 390 x 180	Utilise template	-	S1	White Black	126.0066.541 126.0066.542	£298 £385
<mark>V&amp;B</mark> VBK 110 33	•	500	325 x 390 x 175	Utilise template	-	S1	White Black	126.0066.547 126.0066.550	£385 £479
<mark>V&amp;B</mark> VBK 110 50	•	600	500 x 390 x 200	Utilise template	-	S1	White Black	126.0184.378 126.0184.379	£434 £516

Tabela         Tabela<				Di	mensi	ons (m	ım)						Feat	ures					Valv	e(s)	Pres	sure				
Pair Gray i 44 io i	Tap Model		Tap Height	Spout Reach	Base Diameter	Tap Cut-out Diameter	Handspray Base Diameter	Spray Cut-out Diameter	Perlator	Filtered Water	Instant Boiling Water	Pull-Out Spray	Pull-Out Nozzle	Directional Nozzle	LED Lighting	Hand-Spray	Side-Spray (cold water only)	Colour Levers avaliable	Ceramic Disc Valve(s)	Compression Valve(s)	Hot Flow Rate at 0.3 bar (litres/min)	Suitable for low pressure	Finish		Price	
Atis       Priore	Pull-Out	$\bigcap$	443	196	50	35															2.1					
Attes 1 26 15 5 3 <td>Spray</td> <td>F</td> <td></td>	Spray	F																								
Nuczeł       Skisteł VV       100 100 000 00000000000000000000000000	Atlas	G	289	215	54	35															*		Stainless Steel	115.0363.817	£256	
Nozzłe       Siłkskel PO       1000 070       639         Augusta       Product	Aria	$\cap$																					Chrome	115.0158.974	£351	
Augusta 32 103 $\frac{103}{10}$ $\frac{303}{10}$ 303 <td< td=""><td></td><td>Ļ</td><td>326.5</td><td>173.5</td><td>50</td><td>35</td><td></td><td></td><td></td><td></td><td></td><td></td><td></td><td></td><td></td><td></td><td></td><td></td><td></td><td></td><td>2.45</td><td></td><td>SilkSteel PVD</td><td>115.0158.975</td><td>£389</td></td<>		Ļ	326.5	173.5	50	35															2.45		SilkSteel PVD	115.0158.975	£389	
August August August SikSteel SikStee		$\bigcap$			48	3×30																	Chrome	115.0311.209	£315	
Nuczie 4.3 200 50 36 36 310 <td>Augusta</td> <td></td> <td>322</td> <td>193</td> <td></td> <td>2.3</td> <td></td> <td>SilkSteel</td> <td>115.0311.210</td> <td>£347</td>	Augusta		322	193																	2.3		SilkSteel	115.0311.210	£347	
Nozzie       SilkStell       10.000/099       Color       SilkStell       10.000/099       Color         Berde       A       B		$\cap$		050	50	0.5																	Chrome	115.0049.997	£288	
Bern 268 202 48 35 36 360 316 316 115.043.482 627   Bridge 1 30 32 32 32 316 316 115.043.482 629   Bridge 1 30 32 32 32 316		L	463	250	50	35							2						2		2.30		SilkSteel	115.0049.998	£308	
Bridge 316 10	Para		240	202	40	25															2 40		Chrome	115.0153.231	£262	
Bridge J 35 12 22   Bridge J 35 12 22   Bridge J 35 12 22   Cristello J 20 22 22   Cristello J 20 21 4 35   Davos J 27 24 35 22   Davos J 27 24 35 22   Davos J 27 24 35 24   Davos J 27 24 35 27   Davos J 27 27 35 35   Davos J 27 28 35   Davos J 28 35   Davos J 28 35   Davos J 38 35<	bern	뿌	200	202	40	55															5.00		SilkSteel	115.0183.882	£297	
Bridger       jik	Bridge	J.G	355	192	50 x2	25 x2															6.15		Chrome	115.0049.960	£198	
Bridger       355       192       52       22       23       1       6.15       1       SilkSteel       15.0049.903       £242         Cristallo        27       28       27       28       35         27.65        Chrome       15.0049.903       £242         Davos         27       28       27       28       35          Chrome       15.0049.903       £242         Davos		$\cap$																					Chrome	115.0049.962	£225	
Cristalo 320 215 48 35 SikSteel 15.043.342 £2.0   Davos 2.0 2.0 2.0 5.0 6		740	355	192	50 x2	25 x2															6.15		SilkSteel	115.0049.963	£242	
Image: Problem in the second of the secon		$\sim$																					Chrome	115.0433.941	£199	
Davos       27       24       55       35       Silk Steel       15.0046.695       £185         Davos 'J'       39       24       55       35       Crome       15.0046.695       £185         Eiger       39       23       55       35       Crome       15.0046.695       £185         Eiger       38       230       55       35       Crome       15.0049.940       £185         Eiger       38       230       55       35       Crome       15.0049.940       £202         Forca       418       183       54       35       Crome       15.0049.940       £202         Forca       18       183       54       35       Crome       15.0049.940       £202         Forca       18       183       54       35       Crome       15.0049.940       £202         Forca       18       183       54       35       Crome       15.0049.940       £202         FilterFlow       19       39       35       Crome       15.0043.943       £269         Franke       19       39       39       Crome       15.0043.943       £667         FilterFlow       19       39 <td>Cristallo</td> <td>L L</td> <td>320</td> <td>215</td> <td>48</td> <td>35</td> <td></td> <td>2.65</td> <td></td> <td>SilkSteel</td> <td>115.0433.942</td> <td>£220</td>	Cristallo	L L	320	215	48	35															2.65		SilkSteel	115.0433.942	£220	
Image: Control of the second of the secon	Davos	$\subset$	257	224	55	35															4 50		Chrome	115.0046.694	£153	
Davos 'I       378       216       55       35	Buroo	4	207	221	00	00															1.00		SilkSteel	115.0046.695	£185	
i       i	Davos 'l'	$\cap$	398	216	55	35															4 50		Chrome	115.0050.044	£153	
Figer       380       350       35       35       35       35       35       36       4.0       4.0       4.0       4.0       4.00       4.20         Fos       418       78        78       78 <th 7<="" td=""><td></td><td>-</td><td>0,0</td><td>2.10</td><td>00</td><td>00</td><td></td><td></td><td></td><td></td><td></td><td></td><td></td><td></td><td></td><td></td><td></td><td></td><td></td><td></td><td></td><td></td><td>SilkSteel</td><td>115.0049.940</td><td>£185</td></th>	<td></td> <td>-</td> <td>0,0</td> <td>2.10</td> <td>00</td> <td>00</td> <td></td> <td>SilkSteel</td> <td>115.0049.940</td> <td>£185</td>		-	0,0	2.10	00	00																	SilkSteel	115.0049.940	£185
$ \begin{array}{c c c c c c c c c c c c c c c c c c c $	Eiger	$\cap$	380	230	55	35															4.50		Chrome	115.0049.989	£202	
Eos       418       183       54       35       A       56       <	<b>.</b>	44																					SilkSteel	115.0049.990	£220	
Forza $317$ $219$ $50$ $35$ $35$ $accord       accord       acco$	Eos		418	183	54	35															2.80		Stainless Steel	115.0063.568	£269	
FilterFlow       413       216       60       35       35       36       30       50	Forza		317	219	50	35															3.35		Chrome	115.0433.943	£255	
FilterFlow       413       216       60       35       35       36       30       50	Franko																						Chrome	120 0184 665	£645	
$ \begin{array}{c c c c c c c c c c c c c c c c c c c $	FilterFlow	L'	413	216	60	35															3.90					
Doric     SilkSteel     120.0180.357     £727       Franke FilterFlow     374     240     50     35     Image: Control of the second sec	Franke																									
FilterFlow 374 240 50 35		L.	404	216	56	35															3.90		SilkSteel	120.0180.357	£727	
		$\cap$																					Chrome	120.0180.354	£667	
		ų.	374	240	50	35															2.90		SilkSteel	120.0180.355	£727	

\* Information unavailable at time of going to print. See www.franke.co.uk/flowrates

			Dir	nensio	ons (m	ım)						Feat	ures				Valv	e(s)	Pres	sure			
Tap Model		Tap Height	Spout Reach	Base Diameter	Tap Cut-out Diameter	Handspray Base Diameter	Spray Cut-out Diameter	Perlator	Filtered Water	Instant Boiling Water	Pull-Out Spray	Pull-Out Nozzle	Directional Nozzle	LED Lighting	Side-Spray (cold water only)	Colour Levers avaliable	Ceramic Disc Valve(s)	Compression Valve(s)	Hot Flow Rate at 0.3 bar (litres/min)	Suitable for low pressure	Finish	FUN Number	Price
Franke	$\bigcap$	_																-			Chrome	120.0180.354	£667
FilterFlow Kubus	L.	374	240	50	35												2		2.90		SilkSteel	120.0180.355	£727
Franke FilterFlow	$\cap$	383	216	54	35														3.90		Chrome	120.0180.352	£667
Olympus	ц.	505	210	54	55														5.70		SilkSteel	120.0180.353	£727
Franke FilterFlow	$\bigcap$	413	216	60	35	50	30												2.10		Chrome	120.0187.986	£872
Corinthian Hand Spray	44 1																				SilkSteel	120.0187.987	£969
Franke FilterFlow Doric		404	216	56	35	50	30												2.10		Chrome	120.0187.984	£872
Hand Spray	₩P I																				SilkSteel	120.0187.985	£969
Franke FilterFlow Kubus		374	240	50	35	50	30												2.30		Chrome	120.0187.982	£918
Hand Spray Franke	₩ I																				SilkSteel	120.0187.983	£1002
FilterFlow Olympus Hand Spray	L T	383	216	54	35	50	30												2.30		Chrome SilkSteel	120.0184.896 120.0185.410	£918 £1002
Franke	$\overline{\bigcirc}$																_				Chrome	120.0187.409	£245
FilterFlow Mini	ļ.	235	122	32	20				1										N/A		SilkSteel	120.0187.422	£265
	$\bigcap$			4.0	0.5												_				Chrome	115.0250.326	£248
Fuji	لي	390	220	48	35														2.80		SilkSteel	115.0250.327	£265
Fuji Pull-Out	$\bigcap$	300	230	48	35														3.20		Chrome	115.0280.225	£264
Nozzle	L.	570	200	40	00			_				-							0.20		SilkSteel	115.0280.227	£283
Maris	$\bigcap$	319	197	48	35														2.7		Chrome	115.0311.218	£263
	ЧĽ																				SilkSteel	115.0311.219	£290
Maris Pull-Out		284	207	48	35														1.7		Chrome	115.0363.793	£294
Spray	4																				SilkSteel	115.0363.795	£314
Minerva	$\left( \right)$	362.5	189	50	35														*	*	Chrome	119.0281.578	£999
	Ť																						
Minerva Irena		334.5	190	50	35														1.9		Chrome	119.0281.579	£999
Minerva	$\bigcap$	4.0-	10.		0.5																Stainless Steel	119.0273.069	£1100
Helix	inclusion	407	191	54	35														1.9				
Minerva Mondial		330	200	54	35														1.9		Stainless Steel	119.0273.102	£1110

\* Information unavailable at time of going to print. See www.franke.co.uk/flowrates

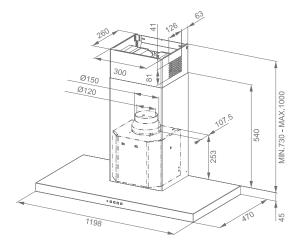
			Dir	nensio	ons (m	ım)						Feat	ures					Valv	e(s)	Pres	sure			
Tap Model		Tap Height	Spout Reach	Base Diameter	Tap Cut-out Diameter	Handspray Base Diameter	Spray Cut-out Diameter	Perlator	Filtered Water	Instant Boiling Water	Pull-Out Spray	Pull-Out Nozzle	Directional Nozzle	LED Lighting	Hand-Spray	Side-Spray (cold water only)	Colour Levers avaliable	Ceramic Disc Valve(s)	Compression Valve(s)	Hot Flow Rate at 0.3 bar (litres/min)	Suitable for low pressure	Finish	FUN Number	Price
Mythos MTG (Onyx Shoulders)		365	185	46	35															4.38		Chrome	115.0049.967	£346
Mythos MTX		365	185	46	35															4.38	1	Chrome SilkSteel	115.0049.965 115.0049.966	£340 £353
Nyon		328	220	54	35													-		*		Stainless Steel	115.0382.807	£256
Olympus		390	220	60	35															4.60	1	Chrome SilkSteel	115.0049.980 115.0049.979	£236 £252
Olympus Side-Spray	Ī	390	220	60	35	50	30													2.10		Chrome	115.0051.538	£368
Olympus Spring		540	189	60	35															3.30		Chrome SilkSteel	115.0184.404 115.0311.190	£324 £347
Omni		385	215	42	35															2.4		Stainless Steel	119.0380.520	£1349
Omni Classic	4	385	215	50	35															2.4		Stainless Steel	119.0438.426	£1349
Panto		403	180	54	35															2.6		Stainless Steel	115.0063.559	£254
Planar		358	191	44	35															4.83		Chrome SilkSteel	115.0049.999	£341 £360
Rolux Pull-Out Nozzle		404	225	52	35															2.0		Chrome	115.0068.025	£718
Rotaflow	S	320	190	45	35															4.70	1	Chrome SilkSteel	115.0251.257 115.0251.258	£123 £140
Sinos		275	218	48	35													-		2.90		Chrome SilkSteel	115.0277.025 115.0277.028	£290 £322
Sirino	$\bigcap_{i=1}^{n}$	478	195	48	35						-							-		2.82		Chrome	115.0433.944	£299
Star	F	177.5	200	50	35													-		3.15		Chrome SilkSteel PVD	115.0263.762 115.0263.763	£290 £322
Swiss Pro Pull-Out Spray		698	267	54	35													-		2.1		Stainless Steel	115.0192.872	£551
Valais	$\square$	362	210	55	35													-		*		Stainless Steel	115.0364.026	£232
Venician		344	193	60	35															4.30	•	Chrome SilkSteel	115.0184.669 115.0184.670	£296 £353

Hood Model Decorative Format	Hood type	Width (cm)	Finish	Control	Motor	Power consumption motor (W)	Extraction speed setting	Energy Rating	Automatic cut-off timer	Continuous 24 hr ventilation	Digital display	Filtering function	Perimetric extraction	Easy fit installation	Filter saturation indicator	Comfort light	Remote control	Decibel rating at $400m^3/h$	Outlet tube diameter (mm)	Recommended positioning height above electric hob (mm)	Recommended positioning height above gas hob (mm)	FUN number	Price
FDF 12274 XS-CH	Wall	120	Stainless Steel	Electronic	Brushless	330	4+	A	•	-	•	•		-	-		Opt.	В	150	650	750	110.0277.726	£599
Downdraft FDW 908 IB XS	Hidden	88	Black Glass	Touch control	Energy 800+	275	4+	В	•			•					Opt.	С	150	N/A	N/A	110.0365.588	£1576
Galaxy FGA 1000 FX WM EU16	Ceiling	100	Stainless Steel	Remote	Energy 1000 (Separate motor)	275	4+	N/A	-	-	-	-				•	•	A	150	Min 650 Max 1500	Min 750 Max 1500	110.0355.704	£1419
Galaxy Slim FGA 1000 FX EU16	Ceiling	100	Stainless Steel	Remote	Energy 1000	275	4+	В	-		•	-				•	•	A	150	Min 650 Max 1500	Min 750 Max 1500	110.0355.703	£1579
Glass Curved FGC 615 XS	Wall	60	Stainless Steel/ Glass	Electronic	Energy 500	145	3	E				•		•				С	150	650	750	110.0152.529	£273
FGC 906 XS-CH	Wall	90	Stainless Steel/ Glass	Electronic	Energy 800	250	3+	С										С	150	650	750	110.0029.822	£366
Glass Linear FGL 7015 XS	Wall	70	Stainless Steel/ Glass	Electronic	Energy 500	145	3	E				-		•				D	150	650	750	110.0152.537	£238
FGL 9015 XS	Wall	90	Stainless Steel/ Glass	Electronic	Energy 500	145	3	E				-		•				D	150	650	750	110.0152.538	£273
Glass Linear Island FGL 915 I XS	Island	90	Stainless Steel/ Glass	Electronic	Energy 800	250	3+	D										A	150	650	750	110.0152.543	£690
Maris Built Under FCBU 1204 C WH	Ceiling	120	Stainless Steel/ White Glass	Remote	Radical	108	3+	N/A										С	N/A	Min 650 Max 1500	Min 750 Max 750	110.0338.390	£1499

\* Information unavailable at time of going to print. See www.franke.co.uk/flowrates

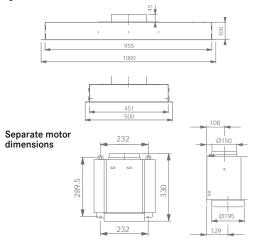
Hood Model Maris Plus	Hood type	Width (cm)	Finish	Control	Motor	Power consumption motor (W)	Extraction speed setting	Energy Rating	Automatic cut-off timer	Continuous 24 hr ventilation	Digital display	Filtering function	Perimetric extraction	Easy fit installation	Filter saturation indicator	Comfort light	Remote control	Decibel rating at 400m³/h	Outlet tube diameter (mm)	Recommended positioning height above electric hob (mm)	Recommended positioning height above gas hob (mm)	FUN number	Price
FMPL 606 BK B	Wall	60	Black Glass	Ghost control	Brushless	272	4+	A+	-			-			-	-	Opt.	В	150	450	500	110.0338.340	£699
FMPL 806 BK B	Wall	80	Black Glass	Ghost control	Brushless	272	4+	A+				-				-	Opt.	В	150	450	500	110.0338.355	£749
FMPL 906 BK B	Wall	90	Black Glass	Ghost control	Brushless	272	4+	A+	•		-	-	-		•	•	Opt.	в	150	450	500	110.0338.357	£789
Maris T-Shape Island FGB 906 IS AC	Island	90	Stainless Steel/ Black Glass	Soft push	Brushless	276	4+	A				-			-	-		С	150	650	750	110.0338.388	£1499
Maris T-Shape Wall FGB 906 W AC	Wall	90	Stainless Steel/ Black Glass	Soft push	Brushless	276	4+	A				•			-	-		С	150	650	750	110.0338.359	£1299
Sinos FSN 908 BK A-CH	Wall	90	Stainless Steel/ Black Glass	Touch control	Brushless	270	8+	A	-	•		•	-	-	•	-	Opt.	A	150			110.0310.268	£999
FSN 908 WH A-CH	Wall	90	Stainless Steel/ White Glass	Touch control	Brushless	270	8+	A	•	-		•	-	-	-	-	Opt.	A	150			110.0310.270	£999
Swing FSW 918 TC W BK XS-CH V2	Wall	90	Stainless Steel/ Black Glass	Ghost control	Brushless	330	8+	В	-			•				•	Opt.	A	150	250	350	110.0277.553	£1713
FSW 918 TC W WH XS-CH V2	Wall	90	Stainless Steel/ White Glass	Ghost control	Brushless	330	8+	В	-	-		•			-	-	Opt.	A	150	250	350	110.0277.573	£1656
Tube Island FTU 3807 I XS 77H	Island	Ø37	Stainless Steel	Electronic	Energy 800+	275	3+	В									Opt.	В	150	650	750	110.0361.049	£799
Tube Wall FTU 3807 W XS 70H	Wall	Ø37	Stainless Steel	Electronic	Energy 800+	250	3+	В	-	-		•			-	•	Opt.	В	150	650	750	110.0361.048	£489

## **Decorative Format**



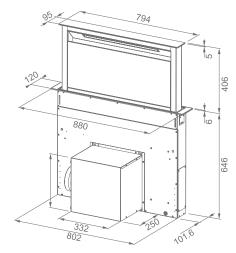
	NOISE LEVEL	CAPACITY
	DIN EN 60704-3 DB(A)	DIN IEC 61591 M3/H
Min:	43	210
Max:	68	620
Intensive:	74	820
MODEL:	FDF 12274 XS-CH	
Illumination:	Halogen 3 x 28W	
Filter type:	В	
Grease filter:	Stainless Steel	

# Galaxy WM



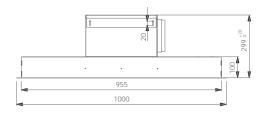
NOISE LEVEL	CAPACITY
DIN EN 60704-3 DB(A)	DIN IEC 61591 M <sup>3</sup> /H
N/A	N/A
N/A	N/A
N/A	N/A
FGA 1000 FX WM EU16	
Halogen 4 x 30W	
A	
Stainless Steel	
	DIN EN 60704-3 DB(A) N/A N/A FGA 1000 FX WM EU16 Halogen 4 x 30W

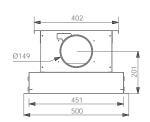
### Downdraft



	NOISE LEVEL	CAPACITY
	DIN EN 60704-3 DB(A)	DIN IEC 61591 M <sup>3</sup> /H
Min:	38	160
Max:	57	420
Intensive:	69	670
MODEL:	FDW 908 IB XS	
Illumination:	LED bar 1 x 10W	
Filter type:	E	
Grease filter:	Aluminium Cassette	

# Galaxy



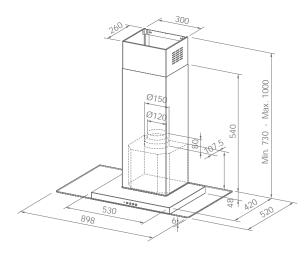


	NOISE LEVEL	CAPACITY
	DIN EN 60704-3 DB(A)	DIN IEC 61591 M3/H
Min:	52	310
Max:	68	680
Intensive:	70	770
MODEL:	FGA 1000 FX EU16	
Illumination:	Halogen 4 x 30W	
Filter type:	A	
Grease filter:	Stainless Steel	

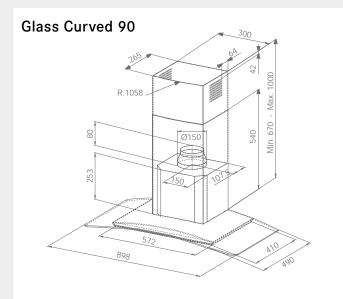


	NOISE LEVEL	CAPACITY
	DIN EN 60704-3 DB(A)	DIN IEC 61591 M <sup>3</sup> /H
Min:	50	210
Max:	66	410
Intensive:	N/A	N/A
MODEL:	FGC 615 XS	
Illumination:	Halogen 2 x 20W	
Filter type:	В	
Grease filter:	Stainless Steel	





	NOISE LEVI	EL	CAPACITY
	DIN EN 60704-3	B DB(A)	DIN IEC 61591 M <sup>3</sup> /H
Min:	50		210
Max:	66		410
Intensive:	N/A		N/A
MODEL:	FGL 7015 XS	FGL 9015 XS	
Illumination:	Halogen 2 x 28W	Halogen 2 x 28\	N
Filter type:	В	В	
Grease filter:	Aluminium Cassette	Aluminium Cass	sette

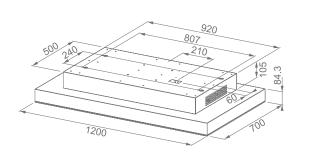


	NOISE LEVEL	CAPACITY	
	DIN EN 60704-3 DB(A)	DIN IEC 61591 M3/H	
Min:	51	300	
Max:	67	600	
Intensive:	70	670	
MODEL:	FGC 906 XS-CH		
Illumination:	Halogen 2 x 20W		
Filter type:	В		
Grease filter:	Stainless Steel		



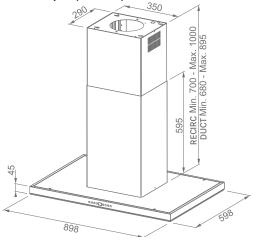
	NOISE LEVEL	CAPACITY	
	DIN EN 60704-3 DB(A)	DIN IEC 61591 M <sup>3</sup> /H	
Min:	45	255	
Max:	63	540	
Intensive:	68	650	
MODEL:	FGL 915 I XS		
Illumination:	Halogen 4 x 20W		
Filter type:	В		
Grease filter:	Stainless Steel		

## Maris Built Under



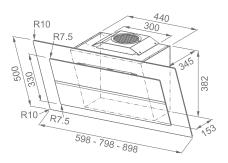
	NOISE LEVEL	CAPACITY
	DIN EN 60704-3 DB(A)	DIN IEC 61591 M3/H
Min:	48	110
Max:	62	313
Intensive:	69	430
MODEL:	FCBU 1204 C WH	
Illumination:	LED Bars 2 x 9W	
Filter type:	F	
Grease filter:	Stainless Steel	

# Maris T-Shape (Island)



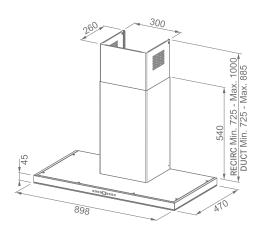
	NOISE LEVEL	CAPACITY	
	DIN EN 60704-3 DB(A)	DIN IEC 61591 M3/H	
Min:	45	210	
Max:	67	550	
Intensive:	72	700	
MODEL:	FGB 906 IS AC		
Illumination:	LED Bars 2 x 3W		
Filter type:	В		
Grease filter:	Stainless Steel		

## Maris Plus

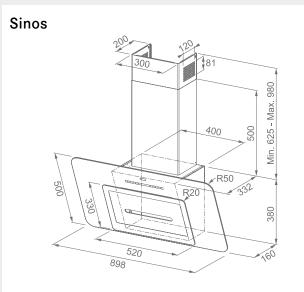


	NOISE LEVEL	CAPACITY
	DIN EN 60704-3 DB(A)	DIN IEC 61591 M3/H
Min:	49	280
Max:	67	650
Intensive:	73	870
MODEL:	FMPL 606 BK B / FMPL 806 BK B / FMPL 906 BK B	
Illumination:	LED 2 x 1W	
Filter type:	A	
Grease filter:	Stainless Steel	

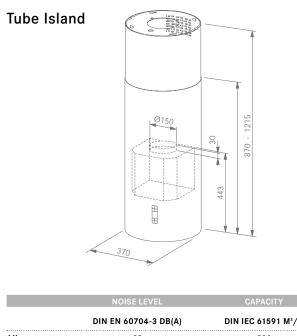
# Maris T-Shape (Wall)



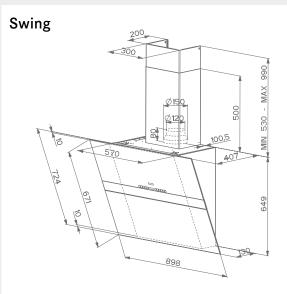
	NOISE LEVEL	CAPACITY	
	DIN EN 60704-3 DB(A)	DIN IEC 61591 M <sup>3</sup> /H	
Min:	45	210	
Max:	67	550	
Intensive:	72	700	
MODEL:	FGB 906 W AC		
Illumination:	LED Bars 2 x 3W		
Filter type:	В		
Grease filter:	Stainless Steel		



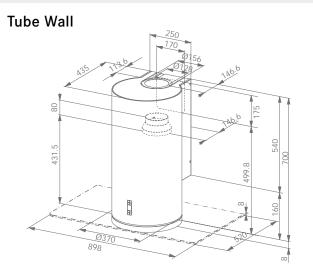
	NOISE LEVE	EL	CAPACITY
	DIN EN 60704-3	DB(A)	DIN IEC 61591 M³/H
Min:	42		200
Max:	67		620
Intensive:	70		860
MODEL:	FSN 908 BK A-CH	FSN 908 WH A-CH	
Illumination:	LED 2 x 5W	LED 2 x 5W	
Filter type:	A	A	
Grease filter:	Aluminium Cassette	Aluminium Cassette	



	DIN EN 60704-3 DB(A)	DIN IEC 61591 M <sup>3</sup> /H
Min:	52	280
Max:	65	575
Intensive:	68	660
MODEL:	FTU 3807 I XS 77H	
Illumination:	Halogen 2 x 20W	
Filter type:	В	
Grease filter:	Aluminium Cassette	



	NOISE LEVEL	CAPACITY	
	DIN EN 60704-3 DB(A)	DIN IEC 61591 M <sup>3</sup> /H	
Min:	41	220	
Max:	67	645	
Intensive:	73	880	
MODEL:	FSW 918 TC W BK XS-CH V2	FSW 918 TC W WH XS-CH V2	
Illumination:	Low LED Bar + Halogen 2 x 20W	Low LED Bar + Halogen 2 x 20W	
Filter type:	A	A	
Grease filter:	Aluminium Cassette	Aluminium Cassette	

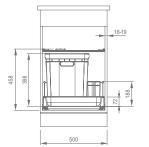


	NOISE LEVEL	CAPACITY	
	DIN EN 60704-3 DB(A)	DIN IEC 61591 M3/H	
Min:	53	280	
Max:	67	510	
Intensive:	70	660	
MODEL:	FTU 3807-P XS 70H		
Illumination:	Halogen 2 x 20W		
Filter type:	В		
Grease filter:	Aluminium Cassette		

# SORTER DIMENSIONS

#### Sorter 350-50

Minimum cabinet size: 500mm 1 x 35L 121.0307.544



Sorter Solo 50

16-19

427 00

8

Minimum cabinet size: 500mm

419

500

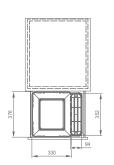
Sorter 300-45 Duo

Minimum cabinet size: 450mm

16-19



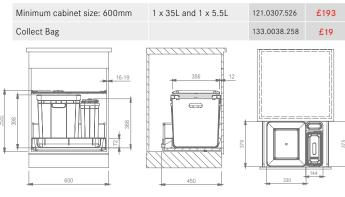
1 x 35L



121.0307.568

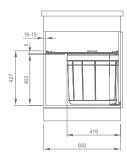
£154

#### Sorter 350-60



#### Sorter Solo 60

Minimum cabinet size: 600mm





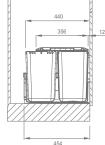
1 x 35L



#### Sorter 300-45 Trio

121.0150.145





1 x 22L and 2 x 10L

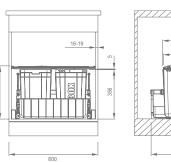
#### Sorter 300-60 Trio

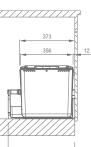
8

Minimum cabinet size: 600mm

121.0150.146

£273







121.0150.144 £252

£263

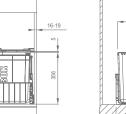
£103

Minimum cabinet size: 450mm

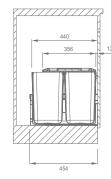
1 x 22L and 2 x 10L

£263

8

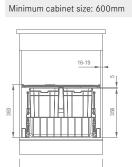




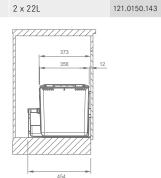


2 x 22L

#### Sorter 300-60 Duo



600

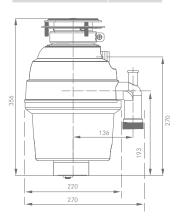




# WASTE DISPOSAL UNIT DIMENSIONS

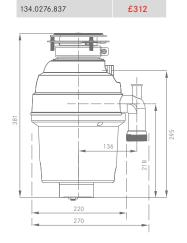
#### Waste Disposal Unit Turbo Plus TP-50





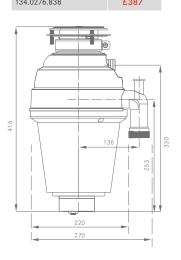
#### Waste Disposal Unit Turbo Plus TP-75



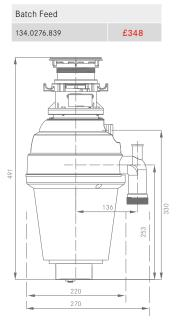


#### Waste Disposal Unit Turbo Plus TP-125

# Continuous Feed



#### Waste Disposal Unit Turbo Plus TP-125B



#### Soap Dispenser




#### Inset Waste Bin



NB. Ensure WDU dimensions can be accommodated within the specified cabinet width.

# Experience the full range of Franke products

To understand the full range of products from Franke you may also want to be inspired by the Franke Pro-Value range brochure. All Franke brochures are downloadable from www.franke.co.uk, or alternatively call the consumer brochure line on 0161 436 0209 to get your copy through the post now.



## **Pro-Value Range Brochure**

994.0433.781

Providing classic Franke quality in Propacks – complementary sink and tap styles in affordable packages. No corners cut, just fantastic Franke products at value for money prices.

Colours shown are for reference only. All sinks available with left or right hand drainer. The description 'reversible' means that the design enables the same sink to be turned to drainer on the left or drainer on the right. In the case of a 'handed' sink it is necessary to specify which side the drainer is required e.g. MMX 251 left hand drainer or MMX 251 right hand drainer. All bowls sizes and dimensions are described in mm.

Franke sinks are guaranteed against manufacturing defect for 50 years. Franke taps are guaranteed against defective materials and workmanship for 1 year in relation to coatings and finishes (5 years for Portfolio 55 Collection), and 5 years in relation to valve mechansisms. Franke will replace (and where appropriate repair) defective sinks. In relation to taps, Franke will, where appropriate, provide replacement parts for your taps or replace your taps at their discretion. Any associated or ancillary costs to be incurred by you as a result of replacement of Franke sinks and taps under this guarantee shall in all cases be previously approved by Franke UK Limited. This guarantee is in addition to and does not affect your statutory rights.

Franke hoods carry a 2 year warranty against material and manufacturing defects. The warranty will be valid from the date of purchase as shown on the sales invoice. Please keep the invoice for your records. This is a domestic appliance only. The warranty will only be validated when it is used in a domestic environment.

Prices shown are UK mainland prices effective from 1st March 2016 and include VAT at the current rate of 20%. This literature has been produced on chlorine free materials harvested from sustainable forests. The Franke policy is one of continual improvement and Franke reserves the right to alter models and specifications without notice. E & OE.

Member of REPIC for WEEE Regulations. EEE Producer Registration Number - WEE/DG0059TT.



Franke UK Limited West Park, MIOC Styal Road Manchester M22 5WB Phone +44 (0)161 436 6280 +44 (0)161 436 2180 Fax Email info.uk@franke.com www.franke.co.uk

994.0433.782 SP 055/03/16

